



Japan equity outlook 2025

Continuing change in corporate Japan to benefit equities and attract investments

By the Japan Equity Team 5 December 2024

Introduction

A year ago, we wrote that Japan could overcome deflation in 2024 and usher in a period of consolidation and progress for Japanese companies. Despite some stock market volatility and political upheaval, this scenario largely played out in 2024. Looking ahead to 2025, we expect companies to make strategic decisions that attract global investors in larger numbers.

Major Japanese political events are now behind us

Turning first to politics, it has been a turbulent closing few months of 2024 for Japan's Prime Minister Shigeru Ishiba. After taking office in October, Ishiba called for a snap parliamentary election, which his ruling Liberal Democratic Party (LDP) lost. In mid-November, Ishiba won a run-off vote to stay in power. He failed to win a clear majority but pulled significantly ahead of his main challenger, Yoshihiko Noda, the leader of the main opposition Constitutional Democratic Party. While the minority government looks fragile, the vote should buy Ishiba some time, and we expect political uncertainty to receive less attention in 2025.

One of Ishiba's first priorities will be to meet US president-elect Donald Trump, who won a decisive election victory in November. Given that Trump and the Republican Party secured a "red sweep" of all three branches of government, the Trump administration is in a position to quickly reverse course on many of the policies implemented by Democrats during Joe Biden's term in office. This could play a significant role in ending the wars in Ukraine and the Middle East. It could also mean a potential start to a programme of mass deportation of illegal immigrants within Trump's first 100 days as president.

Another area of Trump's policies attracting attention in the rest of the world is his promise of "Trump Tariffs"—proposals to invoke tariffs of between 60% and 100% on Chinese goods, and a tax of between 10% and 20% on every product imported from all US trading partners, Japan included. However, even if Trump does embark on protectionist trade measures against the rest of the world, Japan could be better positioned relative to other countries given the importance the US places on Japan as one of its most important allies. Moreover, considering that a global trade war would likely be focused most heavily on China, Japan will also arguably benefit by gaining market share at China's expense.



Domestic policy expected to remain in right direction

On many occasions, both before and after being named prime minister, Ishiba indicated his administration would continue with the policies laid out by his predecessor, Fumio Kishida. The economy will clearly be Ishiba's top priority with a focus on the following factors:

- Prioritising Japan's exit from a deflationary environment
- Ensuring Japan has a growth-oriented economy driven by wage hikes and investments
- Promoting innovation to improve productivity and drive personal consumption spending
- Further develop Japan's plan for "Promoting Japan as a Leading Asset Management Center", which includes the new NISA program (expanded tax-exempt investment savings) to encourage individuals to shift from savings to investments

Japan's Corporate Governance reform agenda will also be intact, encouraging further investor disclosure and creating pressure on companies to improve profitability and to drive growth, which we believe will certainly drive further interest in Japanese equities.

One important aspect of domestic policy to keep in mind is that given Ishiba's fragile minority government, he will need to seek support from the opposition parties, including the Democratic Party for the People, which gained momentum in the October election, and the Japan Innovation Party. As a result, his administration will likely have to incorporate some elements of these parties' policy ideas into government policies, which will have implications for certain segments of the market.

Personal consumption to increase

One such area is personal consumption as the opposition parties are calling for tax cuts and other subsidies to help boost disposable household income given that Japan is experiencing inflation for the first time in several decades. There are other factors that are also expected to positively impact personal consumption.

Chart 1: Cash earnings* vs. core CPI (year-on-year)



*Cash earnings are based on the monthly labour survey (same sample basis) conducted by the Ministry of Health, Labour and Welfare

Source: Ministry of Internal Affairs and Communications, Ministry of Health, Labour and Welfare

Upward trend in wages seen continuing

Rengo, Japan's largest labour union federation, recently announced its target wage hike of "5% or more" for 2025, maintaining the same level as 2024. Rengo's announcement indicates that healthy wage growth is likely to continue. Moreover, Rengo raised its target wage hike to 6% for small and medium-sized enterprises (SMEs) to close the gap with large corporations. This is particularly important as approximately 70% of Japan's employee population work for SMEs. In addition, it was reported that UA Zensen, another large union group with about 1.9 million members across sectors including retail and restaurants, would maintain an even higher wage hike target of 6% overall and 7% for part-time workers.

Real income growth recently turned positive on the back of continuing wage growth. We expect this extended increase in wages to have a positive impact on consumption and companies in the consumer discretionary sector. Construction is another sector for investors to focus on, as Japan's key political parties are aligned in terms of strengthening disaster prevention measures.



In general, we expect the new administration's policies to boost the economy (and concurrently the government's approval rating) ahead of the Upper House election in July 2025. However, if the government's approval rating declines and the LDP loses seats in the Upper House election, the party may look to replace Ishiba soon after the election. Even in that case, we believe the key policies will remain intact under a new LDP leadership, with investors taking a change in the administration in stride.

Monetary policy expected to keep normalising

On the monetary policy front, the Bank of Japan (BOJ) is expected to continue raising interest rates gradually over time. Such a stance would underscore the BOJ's confidence in achieving a virtuous cycle of wage increases and price hikes going forward. In its *Outlook for Economic Activity and Prices* report¹ the BOJ said: "Nominal wages are expected to keep increasing clearly, partly reflecting price rises, and employee income is projected to continue increasing. Against this backdrop, for the time being, although private consumption is expected to be affected by the price rises, it is projected to continue increasing moderately, mainly reflecting the rise in wage growth".

Considering that the relatively high volatility of the Japanese yen recently was driven by external factors, further rate hikes are likely to be increasingly influenced by currency movements. The BOJ appears ready to hike rates when the yen weakens as the currency's depreciation can raise import prices, translating into higher price levels.

Japan's real interest rate still remains negative and the BOJ is merely adjusting its policy while keeping the monetary environment accommodative. There might be some periods of equity market volatility in 2025 stemming from rate hikes and currency moves. However, we believe such bouts of market volatility will also create opportunities as some stocks may be oversold temporarily in the process.

From our perspective, the primary focus is to concentrate on companies and the measures they will be implementing to unlock and create value. In this respect, there are several reasons to believe that companies will intensify their efforts to unlock and create value in 2025.

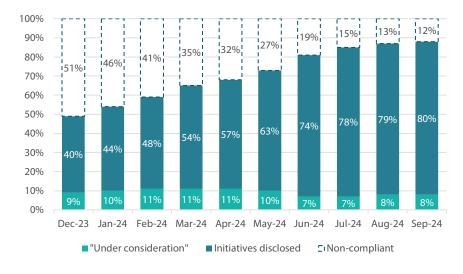
Companies to enter next phase of TSE's capital efficiency guidance

In March 2023, the Tokyo Stock Exchange (TSE) asked companies to focus on cost of capital and stock price actions involving the following steps:

- Analysis of the current situation
- Planning and disclosure
- Implementation of initiatives

Approximately 90% of the companies listed on the TSE's Prime Market have already responded to this request. Companies are now entering the next phase, in which they will be implementing actions to achieve the targets disclosed to date.

Chart 2: Status of compliance with TSE's requests



Source: JPX

¹ Published 1 November 2024, available at https://www.boj.or.jp/en/mopo/outlook/index.htm



Shareholder activism still increasing

Activist investors in Japan are becoming a growing presence. Japanese equity market culture has been changing dramatically, enabling shareholders to be more vocal—and sometimes even hostile—towards the companies they invest in, all in the name of "shareholder engagement".

Crucially, the lines between shareholder activism and stewardship are increasingly blurred. In recent years, there has been lower support for the re-election of board members, particularly where companies are facing issues related to capital efficiency. Moreover, certain shareholder proposals are gaining more support from other shareholders, including institutions.

The implications of this dynamic have become increasingly clear for all parties. When activist investors choose to champion issues considered to be in the collective interest of all shareholders, they can now expect to gain support from institutional investors that share the same concerns and are also required by the Stewardship Code to act in the best interests of their clients. In other words, activists now have the increased leverage required to make things happen.

The trend is continuing to accelerate. In August 2024, the Financial Services Agency introduced Active Ownership Principles. These establish the common principles required by asset owners to fulfil their fiduciary duties, and stewardship activity is highlighted as one of the key principles.

As a result, we expect to see an increase in corporate initiatives to achieve higher capital efficiency. We believe that these will be driven by both the TSE's guidance and the pressure exerted on the companies by shareholders as part of their stewardship activities. The corporate initiatives are likely to include a continued rise in shareholder distributions (dividends and buybacks), as well as an increase in merger and acquisition (M&A) activities, which are expected to unlock and/or create value.

Private equity activity also accelerating

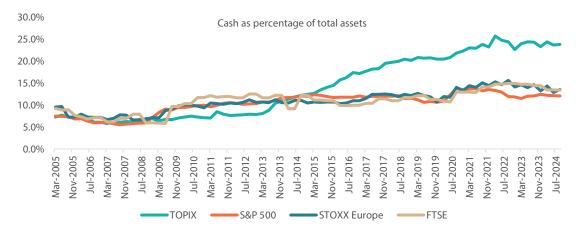
Against this backdrop, it is also encouraging to see that long-term capital is identifying new opportunities. Here are some notable examples of private equity activity (source: Nikkei):

- Blackstone announced plans for deals in Japan amounting to Japanese yen (JPY) 1.5 trillion (USD 9.6 billion through to 2027, an amount on par with its total investments in Japan since 2007.
- Bain Capital plans to invest more than JPY 5 trillion in the next five years (through to FY 2029), roughly doubling
 its investments in Japan over the past five years.
- In May 2024, Carlyle Group wrapped up fundraising for a new Japan-focused fund. With JPY 430 billion in capital, this fund is roughly 70% larger than Carlyle's previous Japan-focused fund formed in 2020.

Ample cash on balance sheets to give companies range of strategic options

Japan continues to boast a significant number of net-cash companies. In fact, more than half of the companies listed on the TOPIX index (excluding financials) have positive net-cash positions. Moreover, cash holdings provide downside protection while allowing investors to participate on the upside if the cash is put to effective use. Chart 3 below shows how Japanese companies are cash-rich relative to other markets.

Chart 3: Japanese companies are cash-rich relative to peers in other markets

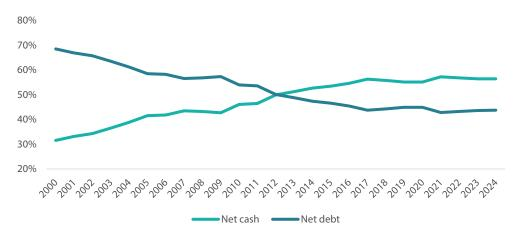


Source: Bloomberg



Hoarding large sums of balance sheet cash used to be the preferred option for corporate Japan, but the inflationary environment means cash is no longer king (Charts 4 and 5). Companies are also becoming increasingly conscious of their cost of capital and recognise that hoarding cash means destroying long-term value. As a result, companies are likely to pay out more cash in the form of dividends and buybacks as a simple way to keep shareholders happy. Companies could also use their cash for capital expenditure to create value.

Chart 4: Percentage of net cash, net debt held by Japanese companies



Source: Nikko AM based on Bloomberg data as at June 2024

Chart 5: Distribution according to companies' net cash/market cap ratio



Source: Nikko AM based on Bloomberg data as at June 2024

In view of the above, cash-rich companies with excess savings are the "low hanging fruit" for the growing number of activist investors. Companies with real estate holdings with unrealised gains will also likely continue to be targeted by activists.

Japanese companies are still attractively valued

Finally, it is evident that Japanese companies—in particular value stocks plus small-cap and mid-cap names—still appear cheaply valued, even after the market rally over the last two years. Table 1 below shows the price-to-book (P/B) ratios of Japanese value and growth stocks, comparing where valuations stood before the 2023 market rally with the latest figures as of the end of October 2024. Given that the TSE is focused on getting companies to achieve a P/B ratio of 1x, the small- and mid-cap segments of the market, which went largely unnoticed during the market rally, still look very attractive in our view.



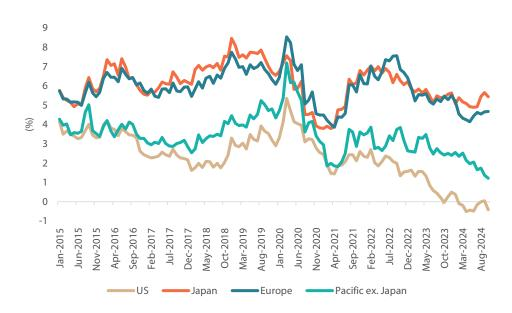
Table 1: P/B ratios of Japanese value and growth stocks between December 2022 and October 2024

end-Dec 2022 end-Oct 2024

	Large	Mid	Small	Total	_	Large	Mid	Small	Total
Value	0.80x	0.73x	0.66x	0.77x	Value	0.92	0.87x	0.79x	0.90x
Growth	2.31x	2.36x	2.45x	2.32x	Growth	2.51	2.38x	2.35x	2.50x
Total	1.22x	1.09x	0.93x	1.16x	Total	1.41	1.21x	1.06x	1.35x

Source: Russell/Nomura Japan Indexes, Nomura Fiduciary Research & Consulting

Chart 6: Spread between earnings yields and bond yields by market



US: Earnings yield (S&P 500) – US 10-year yield

Japan: Earnings yield (TOPIX) – Japan 10-year yield

Europe: Earnings yield (MSCI Euro Index) - Germany 10-year yield

Pacific ex. Japan: Earnings yield (MSCI Pacific ex. Japan Index) – Australia 10-year yield

Source: Nikko AM, based on Bloomberg data as at end-October 2024

Conclusion

We expect 2025 will be the year when Japanese companies effectively follow through with the actions that the TSE has asked them to implement, and we feel that the enactment of such measures will bode well for Japanese equity markets. Although Japan could experience a change in political leadership in 2025, it may not have a big impact on the markets as any incoming administration is expected to maintain the existing political agenda. We are likely to see periods of uncertainty. However, these periods will also create opportunities, particularly for those investors who recognise value in a Japanese market which is currently priced attractively relative to its peers (Chart 6).



Important information: This document is prepared by Nikko Asset Management Co., Ltd. and/or its affiliates (Nikko AM) and is for distribution only under such circumstances as may be permitted by applicable laws. This document does not constitute personal investment advice or a personal recommendation and it does not consider in any way the objectives, financial situation or needs of any recipients. All recipients are recommended to consult with their independent tax, financial and legal advisers prior to any investment.

This document is for information purposes only and is not intended to be an offer, or a solicitation of an offer, to buy or sell any investments or participate in any trading strategy. Moreover, the information in this document will not affect Nikko AM's investment strategy in any way. The information and opinions in this document have been derived from or reached from sources believed in good faith to be reliable but have not been independently verified. Nikko AM makes no guarantee, representation or warranty, express or implied, and accepts no responsibility or liability for the accuracy or completeness of this document. No reliance should be placed on any assumptions, forecasts, projections, estimates or prospects contained within this document. This document should not be regarded by recipients as a substitute for the exercise of their own judgment. Opinions stated in this document may change without notice.

In any investment, past performance is neither an indication nor guarantee of future performance and a loss of capital may occur. Estimates of future performance are based on assumptions that may not be realised. Investors should be able to withstand the loss of any principal investment. The mention of individual securities, sectors, regions or countries within this document does not imply a recommendation to buy or sell. Nikko AM accepts no liability whatsoever for any loss or damage of any kind arising out of the use of all or any part of this document, provided that nothing herein excludes or restricts any liability of Nikko AM under applicable regulatory rules or requirements. All information contained in this document is solely for the attention and use of the intended recipients. Any use beyond that intended by Nikko AM is strictly prohibited.

Japan: The information contained in this document pertaining specifically to the investment products is not directed at persons in Japan nor is it intended for distribution to persons in Japan. Registration Number: Director of the Kanto Local Finance Bureau (Financial Instruments firms) No. 368 Member Associations: The Investment Trusts Association, Japan/Japan Investment Advisers Association.

United Kingdom: This document is communicated by Nikko Asset Management Europe Ltd, which is authorised and regulated in the United Kingdom by the Financial Conduct Authority (the FCA) (FRN 122084). This document constitutes a financial promotion for the purposes of the Financial Services and Markets Act 2000 (as amended) (FSMA) and the rules of the FCA in the United Kingdom, and is directed at professional clients as defined in the FCA Handbook of Rules and Guidance.

Luxembourg and Germany: This document is communicated by Nikko Asset Management Luxembourg S.A., which is authorised and regulated in the Grand Duchy of Luxembourg by the Commission de Surveillance du Secteur Financier (the CSSF) as a management company authorised under Chapter 15 of the Law of 17 December 2010 (No S00000717) and as an alternative investment fund manager according to the Law of 12 July 2013 (No. A00002630).

United States: This document may not be duplicated, quoted, discussed or otherwise shared without prior consent. An offering of any investments, securities or investment advisory services with respect to securities may only be made by receipt of relevant and complete offering documentation and agreements, as applicable. Any offering or distribution of a Fund in the United States may only be conducted via a licensed and registered broker-dealer or a duly qualified entity. Nikko Asset Management Americas, Inc. is a United States Registered Investment Adviser.

Singapore: This document is for information to institutional investors as defined in the Securities and Futures Act (Chapter 289), and intermediaries only. Nikko Asset Management Asia Limited (Co. Reg. No. 198202562H) is regulated by the Monetary Authority of Singapore.

Hong Kong: This document is for information to professional investors as defined in the Securities and Futures Ordinance, and intermediaries only. The contents of this document have not been reviewed by the Securities and Futures Commission or any regulatory authority in Hong Kong. Nikko Asset Management Hong Kong Limited is a licensed corporation in Hong Kong.

New Zealand: This document is issued in New Zealand by Nikko Asset Management New Zealand Limited (Company No. 606057, FSP22562). It is for the use of wholesale clients, researchers, licensed financial advisers and their authorised representatives only.

Kingdom of Bahrain: The document has not been approved by the Central Bank of Bahrain which takes no responsibility for its contents. No offer to the public to purchase the Strategy will be made in the Kingdom of Bahrain and this document is intended to be read by the addressee only and must not be passed to, issued to, or shown to the public generally.

Kuwait: This document is not for general circulation to the public in Kuwait. The Strategy has not been licensed for offering in Kuwait by the Kuwaiti Capital Markets Authority or any other relevant Kuwaiti government agency. The offering of the Strategy in Kuwait on the basis a private placement or public offering is, therefore, restricted in accordance with Decree Law No. 7 of 2010 and the bylaws thereto (as amended). No private or public offering of the Strategy is being made in Kuwait, and no agreement relating to the sale of the Strategy will be concluded in Kuwait. No marketing or solicitation or inducement activities are being used to offer or market the Strategy in Kuwait.

Kingdom of Saudi Arabia: This document is communicated by Nikko Asset Management Europe Ltd (Nikko AME), which is authorised and regulated by the Financial Services and Markets Act 2000 (as amended) (FSMA) and the rules of the Financial Conduct Authority (the FCA) in the United Kingdom (the FCA Rules). This document should not be reproduced, redistributed, or sent directly or indirectly to any other party or published in full or in part for any purpose whatsoever without a prior written permission from Nikko AME.

JAPAN EOUITY OUTLOOK 2025



This document does not constitute investment advice or a personal recommendation and does not consider in any way the suitability or appropriateness of the subject matter for the individual circumstances of any recipient. In providing a person with this document, Nikko AME is not treating that person as a client for the purposes of the FCA Rules other than those relating to financial promotion and that person will not therefore benefit from any protections that would be available to such clients.

Nikko AME and its associates and/or its or their officers, directors or employees may have or have had positions or material interests, may at any time make purchases and/or sales as principal or agent, may provide or have provided corporate finance services to issuers or may provide or have provided significant advice or investment services in any investments referred to in this document or in related investments. Relevant confidential information, if any, known within any company in the Nikko AM group or Sumitomo Mitsui Trust Holdings group and not available to Nikko AME because of regulations or internal procedure is not reflected in this document. The investments mentioned in this document may not be eligible for sale in some states or countries, and they may not be suitable for all types of investors.

Oman: The information contained in this document nether constitutes a public offer of securities in the Sultanate of Oman as contemplated by the Commercial companies law of Oman (Royal decree 4/74) or the Capital Markets Law of Oman (Royal Decree80/98, nor does it constitute an offer to sell, or the solicitation of any offer to buy non-Omani securities in the Sultanate of Oman as contemplated by Article 139 of the Executive Regulations to the Capital Market law (issued by Decision No. 1/2009). This document is not intended to lead to the conclusion of any contract of whatsoever nature within the territory of the Sultanate of Oman.

Qatar (excluding QFC): The Strategies are only being offered to a limited number of investors who are willing and able to conduct an independent investigation of the risks involved in an investment in such Strategies. The document does not constitute an offer to the public and should not be reproduced, redistributed, or sent directly or indirectly to any other party or published in full or in part for any purpose whatsoever without a prior written permission from Nikko Asset Management Europe Ltd (Nikko AME). No transaction will be concluded in your jurisdiction and any inquiries regarding the Strategies should be made to Nikko AME.

United Arab Emirates (excluding DIFC): This document and the information contained herein, do not constitute, and is not intended to constitute, a public offer of securities in the United Arab Emirates and accordingly should not be construed as such. The Strategy is only being offered to a limited number of investors in the UAE who are (a) willing and able to conduct an independent investigation of the risks involved in an investment in such Strategy, and (b) upon their specific request.

The Strategy has not been approved by or licensed or registered with the UAE Central Bank, the Securities and Commodities Authority or any other relevant licensing authorities or governmental agencies in the UAE. This document is for the use of the named addressee only and should not be given or shown to any other person (other than employees, agents or consultants in connection with the addressee's consideration thereof). No transaction will be concluded in the UAE and any inquiries regarding the Strategy should be made to Nikko Asset Management Europe Ltd.

Republic of Korea: This document is being provided for general information purposes only, and shall not, and under no circumstances is, to be construed as, an offering of financial investment products or services. Nikko AM is not making any representation with respect to the eligibility of any person to acquire any financial investment product or service. The offering and sale of any financial investment product is subject to the applicable regulations of the Republic of Korea. Any interests in a fund or collective investment scheme shall be sold after such fund is registered under the private placement registration regime in accordance with the applicable regulations of the Republic of Korea, and the offering of such registered fund shall be conducted only through a locally licensed distributor.

Canada: The information provide herein does not constitute any form of financial opinion or investment advice on the part of Nikko AM and it should not be relied on as such. It does not constitute a prospectus, offering memorandum or private placement memorandum in Canada, and may not be used in making any investment decision. It should not be considered a solicitation to buy or an offer to sell a security in Canada. This information is provided for informational and educational use only.