

# Balancing Act Monthly Insights: Global Multi-Asset (July 2024)

Overweight to growth maintained, defensives kept at neutral

By the Multi-Asset Team 24 July 2024

# **Snapshot**

The markets powered higher, with US equities reaching new highs thanks to the stronger-than-expected earnings and the upbeat outlooks of the largest tech companies. Sentiment was also supported by improving odds of the US Federal Reserve (Fed) cutting interest rates as early as September amid weakening economic data and lower-than-expected inflation. Labour data was also supportive, with the US unemployment rate returning to a level last seen in November 2021. The path of least resistance seems to be upwards, with the markets now expecting two rate cuts by the Fed in 2024. The coming earnings season will likely dictate the direction of risk assets, while volatility is expected to pick up in the upcoming months due to the US elections in November. However, it seems that the Fed has successfully engineered a "no landing" scenario, which will likely be cheered on by markets and benefit risk assets.

In Europe, investors breathed a sigh of relief as France avoided the worst-case scenario of Marine Le Pen's National Rally party winning an absolute majority and gaining direct control in the National Assembly. In a surprise result, the left-wing New Popular Front (NFP) won the most seats, resulting in a hung parliament scenario. This outcome, which implies that there is unlikely to be any extreme outcomes with no party holding an absolute majority, is positive for the country. In the UK, the opposition Labour Party won a huge parliamentary majority in the general election, which was in line with market expectations.

### Cross-asset<sup>1</sup>

For the month of July, we retained both our overweight to growth assets and our neutral position on defensives. The outlook for growth remains positive as global central banks have started monetary easing, with Europe and Canada leading the way by cutting their interest rates in June. As inflation ebbs globally and economies weaken, there is now more leeway for central banks to cut rates to balance growth. Typically, risk assets do best in an environment when PMIs move from contraction to expansion, supported by accommodative monetary policies. We continue to identify opportunities in a new capex cycle, especially in artificial intelligence (AI) and green initiatives.

Within the growth cross-asset scores, we increased the overweight in developed market (DM) equities by adding to the US, on the back of better visibility driven by secular growth themes. We also added to Europe, given the nascent cyclical opportunities associated with an upturn in global manufacturing. This adjustment was partially offset by reducing the overweight in Japan. We continue to like Japan, but with a slightly reduced emphasis. We also increased infrastructure marginally to reflect our constructive view on the asset class, driven by increasing energy demands due to AI development. We increased our underweight to emerging market (EM) equities due to the better risk rewards found in DM equities despite relative valuation. EM equities continue to be plagued by both structural and cyclical issues, which will take time to resolve.

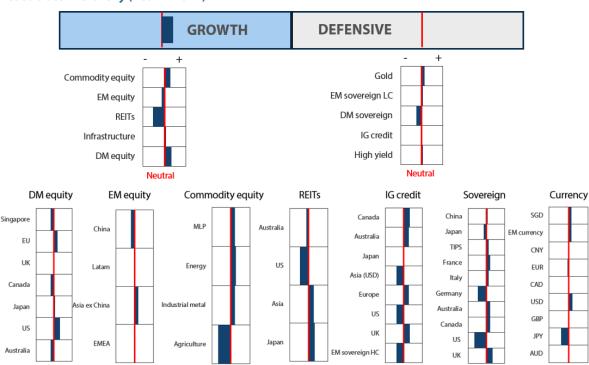
Within defensives, we marginally reduced investment-grade (IG) credit, bringing it to neutral, while we increased DM sovereigns, though they remain underweight. IG credit spreads remain tight with certain countries (such as the US) trading close to the post-global financial crisis lows. We see relatively more attractive spreads in Canada, where a



dovish central bank should support both spreads and outright interest rates. For DM sovereigns, we have a similar preference for Canada and the EU, where we see room for central banks to cut rates, which should be positive. However, due to the highly inverted bond yield curves, we prefer to retain a cautious view on long-dated bonds as the cost of owning them from a hedged yield perspective is relatively high.

<sup>1</sup> The Multi Asset team's cross-asset views are expressed at three different levels: (1) growth versus defensive, (2) cross asset within growth and defensive assets, and (3) relative asset views within each asset class. These levels describe our research and intuition that asset classes behave similarly or disparately in predictable ways, such that cross-asset scoring makes sense and ultimately leads to more deliberate and robust portfolio construction.

## Asset Class Hierarchy (Team View<sup>2</sup>)



<sup>2</sup>The asset classes or sectors mentioned herein are a reflection of the portfolio manager's current view of the investment strategies taken on behalf of the portfolio managed. The research framework is divided into 3 levels of analysis. The scores presented reflect the team's view of each asset relative to others in its asset class. Scores within each asset class will average to neutral, with the exception of Commodity. These comments should not be constituted as an investment research or recommendation advice. Any prediction, projection or forecast on sectors, the economy and/or the market trends is not necessarily indicative of their future state or likely performances.

# **Research views**

#### **Growth assets**

Growth assets continued to rally to new highs during the month as sentiment turned to a risk-on mode, fuelled by weaker economic data and easing global inflation. Manufacturing indices are also rebounding from recent lows, suggesting a potential upcycle. Certain sectors, such as tech, which continue to show strong sales and earnings growth, rallied strongly. However, this area is starting to appear somewhat crowded. As such, we seek to find other sources of growth as part of our diversification. One such secular growth theme lately gaining widespread attention is obesity drugs.

#### **GLP-1 and GIP: what are they?**

Glucagon-like peptide-1 (GLP-1) and glucose-dependent insulinotropic polypeptide (GIP) are hormones in the gastrointestinal tract responsible for stimulating insulin secretion. Pharmaceutical companies had developed long-acting GLP-1-mimicking drug for diabetes, but they soon discovered that patients were losing weight as their appetite was suppressed. These incretins also slow down gastric emptying, which increases the patient's sense of fullness. Due to its safety profile and weight-loss efficacy, a higher dose standalone obesity drug was approved by the US Food and Drug Administration (FDA) in 2021.



GIP acts in a similar way to GLP-1 by stimulating metabolism, particularly fat burning. Hence, it was added together with GLP-1, which increased the efficacy of weight loss. The dual-acting obesity drug was finally approved specifically to treat obesity in 2023.

More recently, these drugs were approved by the FDA for the prevention of cardiovascular diseases; ongoing trials aim to show their effectiveness in reducing various diseases such as chronic kidney diseases, apnoea and diabetes. With the approvals by authorities, we believe it would pave the way for insurance coverage and make these drugs available to the general public. The total addressable market size for these drugs is projected to grow from US dollar (USD) 14 billion to USD 128 billion by the turn of the decade.

140

120

100

80

40

20

2024E 2025E 2026E 2027E 2028E 2029E 2030E 2031E 2032E 2033E 2034E 2035E

**Chart 1: Estimated global obesity market opportunity** 

Source: Bloomberg June 2024

We think that the theme is still in its early stages with significant growth potential ahead. In terms of performance, companies with obesity drugs have done significantly better than those without. When we compare the two largest pharmaceutical companies with obesity drugs with the two largest pharmaceutical companies (by market capitalisation) without obesity drugs, we can see a big difference in performance over time.

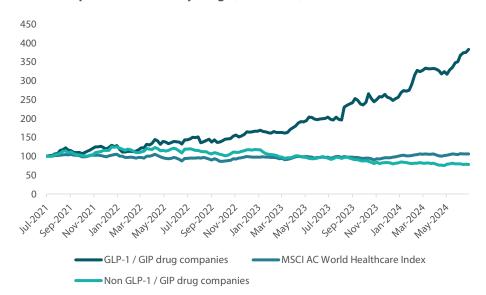


Chart 2: Companies with obesity drugs (GLP-1/GIP) versus those without

Rebased to 100 on July 2021 Source: Blomberg July 2024



We think that the incumbent companies will likely face more competition over time. However, the lengthy process of obtaining FDA approvals and the huge capex involved in setting up production should continue to benefit the incumbents as they innovate and evolve their product offerings. For example, they might come up with new methods of administration like oral application and thereby develop moat-like franchises.

#### **Conviction views on growth assets**

- Adding to US secular growth: US tech-related stocks continued marching higher as secular and cyclical tailwinds remain strong. Within the US, non-tech stocks lagged the broader rally but we expect them to start catching up as the economy slows and inflation comes under control against the backdrop of a more dovish monetary policy.
- Adding to Europe with elections out of way: We believe Europe provides balance in a
  portfolio context, offering value and cyclical growth opportunities at still attractive
  valuations, particularly with anticipated rate cuts. The UK is also seen offering valuation
  opportunities with rate cuts likely on the horizon.
- Taking some profit in Japan equities: We reduced our overweight to Japan in order to add to the US and Europe, where we see better risk rewards. We are still convinced of the structural reform story in Japan, where we expect companies to start deploying their capital via capex or by returning it to shareholders.
- Still positive on commodity-linked equities: We continue to maintain our overweight position as the asset class continues to provide good diversification opportunities against inflation. The fundamentals of the sector remain compelling due to both cyclical and secular factors.

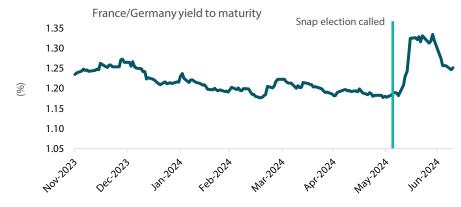
#### **Defensive assets**

Changes within defensive assets were relatively small this month, with adjustments made within Canadian government bonds and European IG credit. Currently the portfolios are positioned to take advantage of rate cuts occurring in Canada and Europe. The two locations have long been viewed as the most likely to move rates first, due to below-trend growth and the rapid pace at which inflation is returning to the targets set by their central banks. This contrasts with the US, where inflation still remains above 3% and growth looks more resilient than expected. While we think that the Fed could adopt a more hawkish stance than the market expects, we also believe that it is preparing for its first rate cut later in 2024. Within the EM local currency positions, we continue to like India due to the continuation of current policies under Indian Prime Minister Narendra Modi's administration following his election win, as well as a stable Indian rupee.

#### **French elections**

French President Emmanuel Macron took a huge gamble early in June by calling for early parliamentary elections after having suffered a heavy defeat at the European Parliament elections. This spooked the markets, and 10-year French bond yields climbed as much as 12 basis points to 3.28%. Investors were worried about far-right populists taking control of the parliament and pursuing major parts of Le Pen's expansive fiscal and protectionist "French first" agenda. Since France has one of the larger deficits in Europe, any political party with the power to expand the deficit could be viewed negatively by the market.

Chart 3: French government bond yields spike after Macron calls for snap election



Source: Bloomberg, July 2024



To the surprise of many, the second round of voting for the French elections early in July ended with the left-wing New Popular Front (NFP) party winning the most seats, while Macron's centrist party won the second largest number of seats and Le Pen's National Rally party trailing in third.

The NFP party campaigned on left-leaning policies, which include increasing the minimum wage, capping the prices of essential goods and removing the pension reform that increased the retirement age to 64. The party proposed increasing tax rates on businesses to fund the spending, trying to show that the overall cost of their program would be neutral. Given France has one of the larger fiscal deficits in the eurozone at around -5.5% of GDP, the bond market was right to be unnerved about what these policies could represent.

Positively, however, given that it is a hung parliament and each party is almost equally represented, this would mean that it will be difficult for any true legislative change to be pushed through. This will create instability for the French political system. However, it creates more certainty for financial markets, and much like the Indian election result, it may eventually be viewed as a neutral outcome. We would expect the French/German government bond yield spread to continue contracting towards its pre-snap election level; considering the interest rate-cutting cycle that the European Central Bank is entering, we continue to favour French government bonds as a defensive asset within portfolios.

#### **Conviction views on defensive assets**

- Short-dated IG credit: Credit spreads remain at fair levels, but many markets still exhibit inverse yield curves, making longer-dated credit less appealing. Until curves steepen, shorter-dated credit is likely to remain our preference.
- Gold remains an attractive hedge: Gold has been resilient in the face of rising real yields and a strong dollar, while proving to be an effective hedge against geopolitical risks and persistent inflation pressures.
- Attractive yields in EM: Real yields in this sector are generally very attractive, and we
  have a preference for quality EM currencies which can provide strong levels of yield,
  such as the Indian rupee.

#### **Process**

In-house research to understand the key drivers of return:

Valuation	Momentum	Macro
Quant models to assess relative value	Quant models to measure asset momentum over the medium term	Analyse macro cycles with tested correlation to asset
Example for equity use 5Y CAPE, P/B & ROE	Used to inform valuation model	Monetary policy, fiscal policy, consumer, earnings & liquidity cycles
Example		
+	N	N
	Final Score +	



**Important information:** This document is prepared by Nikko Asset Management Co., Ltd. and/or its affiliates (Nikko AM) and is for distribution only under such circumstances as may be permitted by applicable laws. This document does not constitute personal investment advice or a personal recommendation and it does not consider in any way the objectives, financial situation or needs of any recipients. All recipients are recommended to consult with their independent tax, financial and legal advisers prior to any investment.

This document is for information purposes only and is not intended to be an offer, or a solicitation of an offer, to buy or sell any investments or participate in any trading strategy. Moreover, the information in this document will not affect Nikko AM's investment strategy in any way. The information and opinions in this document have been derived from or reached from sources believed in good faith to be reliable but have not been independently verified. Nikko AM makes no guarantee, representation or warranty, express or implied, and accepts no responsibility or liability for the accuracy or completeness of this document. No reliance should be placed on any assumptions, forecasts, projections, estimates or prospects contained within this document. This document should not be regarded by recipients as a substitute for the exercise of their own judgment. Opinions stated in this document may change without notice.

In any investment, past performance is neither an indication nor guarantee of future performance and a loss of capital may occur. Estimates of future performance are based on assumptions that may not be realised. Investors should be able to withstand the loss of any principal investment. The mention of individual securities, sectors, regions or countries within this document does not imply a recommendation to buy or sell.

Nikko AM accepts no liability whatsoever for any loss or damage of any kind arising out of the use of all or any part of this document, provided that nothing herein excludes or restricts any liability of Nikko AM under applicable regulatory rules or requirements.

All information contained in this document is solely for the attention and use of the intended recipients. Any use beyond that intended by Nikko AM is strictly prohibited.

Japan: The information contained in this document pertaining specifically to the investment products is not directed at persons in Japan nor is it intended for distribution to persons in Japan. Registration Number: Director of the Kanto Local Finance Bureau (Financial Instruments firms) No. 368 Member Associations: The Investment Trusts Association, Japan/Japan Investment Advisers Association.

**United Kingdom**: This document is communicated by Nikko Asset Management Europe Ltd, which is authorised and regulated in the United Kingdom by the Financial Conduct Authority (the FCA) (FRN 122084). This document constitutes a financial promotion for the purposes of the Financial Services and Markets Act 2000 (as amended) (FSMA) and the rules of the FCA in the United Kingdom, and is directed at professional clients as defined in the FCA Handbook of Rules and Guidance.

Luxembourg and Germany: This document is communicated by Nikko Asset Management Luxembourg S.A., which is authorised and regulated in the Grand Duchy of Luxembourg by the Commission de Surveillance du Secteur Financier (the CSSF) as a management company authorised under Chapter 15 of the Law of 17 December 2010 (No S00000717) and as an alternative investment fund manager according to the Law of 12 July 2013 (No. A00002630).

**United States:** This document may not be duplicated, quoted, discussed or otherwise shared without prior consent. An offering of any investments, securities or investment advisory services with respect to securities may only be made by receipt of relevant and complete offering documentation and agreements, as applicable. Any offering or distribution of a Fund in the United States may only be conducted via a licensed and registered broker-dealer or a duly qualified entity. Nikko Asset Management Americas, Inc. is a United States Registered Investment Adviser.

Singapore: This document is for information to institutional investors as defined in the Securities and Futures Act (Chapter 289), and intermediaries only. Nikko Asset Management Asia Limited (Co. Reg. No. 198202562H) is regulated by the Monetary Authority of Singapore.

Hong Kong: This document is for information to professional investors as defined in the Securities and Futures Ordinance, and intermediaries only. The contents of this document have not been reviewed by the Securities and Futures Commission or any regulatory authority in Hong Kong. Nikko Asset Management Hong Kong Limited is a licensed corporation in Hong Kong.

**New Zealand:** This document is issued in New Zealand by Nikko Asset Management New Zealand Limited (Company No. 606057, FSP22562). It is for the use of wholesale clients, researchers, licensed financial advisers and their authorised representatives only.

Kingdom of Bahrain: The document has not been approved by the Central Bank of Bahrain which takes no responsibility for its contents. No offer to the public to purchase the Strategy will be made in the Kingdom of Bahrain and this document is intended to be read by the addressee only and must not be passed to, issued to, or shown to the public generally.

**Kuwait:** This document is not for general circulation to the public in Kuwait. The Strategy has not been licensed for offering in Kuwait by the Kuwaiti Capital Markets Authority or any other relevant Kuwaiti government agency. The offering of the Strategy in Kuwait on the basis a private placement or public offering is, therefore, restricted in accordance with Decree Law No. 7 of 2010 and the bylaws thereto (as amended). No private or public offering of the Strategy is being made in Kuwait, and no agreement relating to the sale of the Strategy will be concluded in Kuwait. No marketing or solicitation or inducement activities are being used to offer or market the Strategy in Kuwait.

Kingdom of Saudi Arabia: This document is communicated by Nikko Asset Management Europe Ltd (Nikko AME), which is authorised and regulated by the Financial Services and Markets Act 2000 (as amended) (FSMA) and the rules of the Financial Conduct Authority (the FCA) in the United Kingdom (the FCA Rules). This document should not be reproduced, redistributed, or sent directly or indirectly to any other party or published in full or in part for any purpose whatsoever without a prior written permission from Nikko AME.

This document does not constitute investment advice or a personal recommendation and does not consider in any way the suitability or appropriateness of the subject matter for the individual circumstances of any recipient. In providing a person with this document, Nikko AME is



not treating that person as a client for the purposes of the FCA Rules other than those relating to financial promotion and that person will not therefore benefit from any protections that would be available to such clients.

Nikko AME and its associates and/or its or their officers, directors or employees may have or have had positions or material interests, may at any time make purchases and/or sales as principal or agent, may provide or have provided corporate finance services to issuers or may provide or have provided significant advice or investment services in any investments referred to in this document or in related investments. Relevant confidential information, if any, known within any company in the Nikko AM group or Sumitomo Mitsui Trust Holdings group and not available to Nikko AME because of regulations or internal procedure is not reflected in this document. The investments mentioned in this document may not be eligible for sale in some states or countries, and they may not be suitable for all types of investors.

Oman: The information contained in this document nether constitutes a public offer of securities in the Sultanate of Oman as contemplated by the Commercial companies law of Oman (Royal decree 4/74) or the Capital Markets Law of Oman (Royal Decree80/98, nor does it constitute an offer to sell, or the solicitation of any offer to buy non-Omani securities in the Sultanate of Oman as contemplated by Article 139 of the Executive Regulations to the Capital Market law (issued by Decision No. 1/2009). This document is not intended to lead to the conclusion of any contract of whatsoever nature within the territory of the Sultanate of Oman.

Qatar (excluding QFC): The Strategies are only being offered to a limited number of investors who are willing and able to conduct an independent investigation of the risks involved in an investment in such Strategies. The document does not constitute an offer to the public and should not be reproduced, redistributed, or sent directly or indirectly to any other party or published in full or in part for any purpose whatsoever without a prior written permission from Nikko Asset Management Europe Ltd (Nikko AME). No transaction will be concluded in your jurisdiction and any inquiries regarding the Strategies should be made to Nikko AME.

United Arab Emirates (excluding DIFC): This document and the information contained herein, do not constitute, and is not intended to constitute, a public offer of securities in the United Arab Emirates and accordingly should not be construed as such. The Strategy is only being offered to a limited number of investors in the UAE who are (a) willing and able to conduct an independent investigation of the risks involved in an investment in such Strategy, and (b) upon their specific request.

The Strategy has not been approved by or licensed or registered with the UAE Central Bank, the Securities and Commodities Authority or any other relevant licensing authorities or governmental agencies in the UAE. This document is for the use of the named addressee only and should not be given or shown to any other person (other than employees, agents or consultants in connection with the addressee's consideration thereof).

No transaction will be concluded in the UAE and any inquiries regarding the Strategy should be made to Nikko Asset Management Europe Ltd.

Republic of Korea: This document is being provided for general information purposes only, and shall not, and under no circumstances is, to be construed as, an offering of financial investment products or services. Nikko AM is not making any representation with respect to the eligibility of any person to acquire any financial investment product or service. The offering and sale of any financial investment product is subject to the applicable regulations of the Republic of Korea. Any interests in a fund or collective investment scheme shall be sold after such fund is registered under the private placement registration regime in accordance with the applicable regulations of the Republic of Korea, and the offering of such registered fund shall be conducted only through a locally licensed distributor.

Canada: The information provide herein does not constitute any form of financial opinion or investment advice on the part of Nikko AM and it should not be relied on as such. It does not constitute a prospectus, offering memorandum or private placement memorandum in Canada, and may not be used in making any investment decision. It should not be considered a solicitation to buy or an offer to sell a security in Canada. This information is provided for informational and educational use only.