



Why we should pay special attention to Japan's Q4 capex surge

Increased investment a signal of structural recovery

By Naomi Fink, Managing Director, Global Strategist 6 March 2024

One of Japan's more recent economic releases made us sit up and take notice. Within the very resilient Q4 capital expenditure figures released this week was one important reinforcing indicator of Japan's structural recovery, or in the Bank of Japan (BOJ)'s language, its "virtuous circle" of reflation. This was evidenced by, above and beyond Japan's resurgent spending on fixed assets, its decades-high implicit expenditure on software (see Chart 1), typically a proxy for the type of spending corporates engage in when making honest attempts to increase the productivity of their businesses. One near-term positive development for Japan is the very real possibility that the "technical recession" in Japan Q4 GDP (down 0.4% quarter-on-quarter) could be, thanks to unexpectedly strong Q4 capex, revised away.

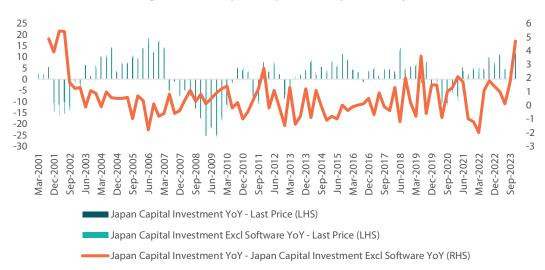


Chart 1: The Q4 2023 surge in firms' capital expenditure, particularly in software

Source: Ministry of Finance

But what gives us conviction that the increase in investment is structural, not merely cyclical? Our conviction lies in indications that widespread, chronic labour supply shortages are a proximate motivator of the surge in investment. A recent <u>BOJ</u> review article spells out for us why we should take Q4 capex (particularly software expenditure) seriously as a signal of Japan's ongoing structural recovery.

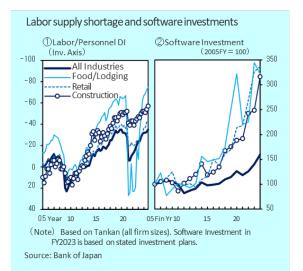
US example shows that substituting capital for labour can create higher valueadded jobs

Both in the US and in Japan, labour's share of income has been declining for decades. The BOJ, however, points out that the economic context of these declines has been distinct in each country. In the US, these declines have been accompanied by (a) relative declines in capital goods and software prices comparative to wages which have led to (b) greater investment in labour-saving technologies and processes, which in turn have increased demand for high-skilled labour such as software development. As a result, the US has been better able to <u>substitute capital for labour</u> than has Japan, which has led to higher wages for skilled workers in the US, even as many lower-skilled tasks have been automated away. In the US, firms' productivity-enhancing investments in intangible assets (such as software) in tandem with higher pay for skilled workers have resulted in productive use of these assets (to automate simpler tasks) while at the same time further contributing to demand for such skilled workers. Ultimately, the higher pay due skilled workers, for their productivity-enhancing capabilities, has been a reasonable price to pay to achieve a decrease in operational costs, and this in turn has enhanced firms' profit margins. It is no coincidence therefore that forward projections of these margin-enhancing mechanics currently underlie lofty valuations of the US's largest firms by market capitalisation.

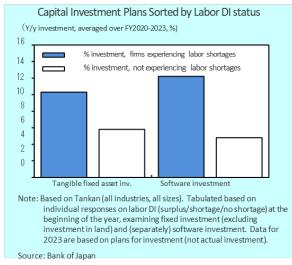
No longer "lost": Japan's increasing trend toward business transformation

Japan's ability to benefit from transformative business investments such as those described above has been limited, particularly over its "lost decades" of growth starting in the 1990s. Of late however, particularly since labour shortages have persisted and have become more acute, Japan's abilities to introduce transformative technologies has been improving, even in the typically slow-to-adapt services sector. In fact, the BOJ describes labour shortages as one strong motivator among firms for transformative investments. Although it takes time for firms to conclude that labour shortages are not cyclical but structural, sure enough, once firms do reach the conclusion that labour shortages are chronic (according to the BOJ chronic labour shortages are defined as when firms on average experience five to eight quarters of difficulties in finding skilled labour), firms do increase their capital investments and particularly their software investments.

Using quarterly BOJ Tankan data, Charts 2 and 3 show how the lagged relationship between structural labour shortages and investment plays out. The left-hand side of Chart 2 shows the Tankan labour diffusion sub-index among particularly labour-intensive industries (such as food/lodging, services, and construction), with readings increasingly below zero indicative of intensifying skilled labour shortages. On the right-hand side of Chart 2, it may be observed that, with several quarters' lag to labour shortages, an accelerating surge in software investment has become evident in such industries. To cite concrete examples of transformative labour-saving capital expenditures, "self-check-out" became more widespread in the retail sector during the coronavirus pandemic. Concurrently "automatic check-in" in the lodging sector became a new norm around the same period. These are examples of investment in software and productivity-enhancing capital expenditures bearing fruit.



Charts 2 and 3: Relationship between structural labour shortages and investment



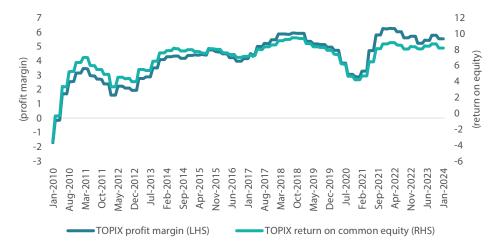
Source: Bank of Japan. See BOJ Review (2023-J-13), published in December 2023.

That these expenditures were motivated specifically by labour shortages are made clear in Chart 3, where capital investment in tangible fixed assets and software are segmented by firms who, at the beginning of each year (2020-2023) reported difficulties finding skilled labour versus those who encountered no such difficulties. Very clearly, firms who encountered labour shortages at the beginning of the year made significantly greater year-on-year investments in both tangible fixed assets and software than those firms who did not report such shortages.

Translating productive investments into firm fundamentals

As we noted in our recent piece, <u>"Japan transitioning from cyclical reflation to structural recovery for balanced growth"</u>, return to nominal GDP growth has helped Japanese corporates increase revenues which in turn have translated to increased profits. This cyclical rebound however has also been accompanied by a more structural improvement—the fruits of deployment of free cash flow toward new productivity-enhancing investments. As we observe in Chart 4, the profit margins of TOPIX constituents have been slowly improving, as has, alongside them, return on equity.

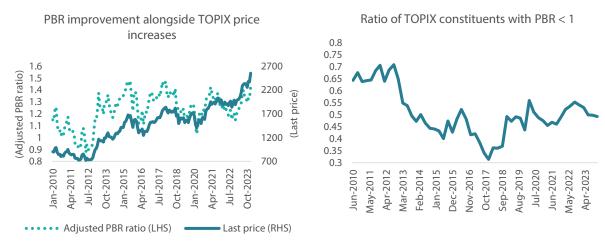
Chart 4: Improvements in TOPIX profit margins and return on equity



Source: Bloomberg, Nikko AM Global Strategy. Data as at 24 February 2024.

Meanwhile, highs in the TOPIX have helped the average price-to-book (PBR) ratio to rise, on average above 1, a key indicator within the Tokyo Stock Exchange's new governance-enhancing listing framework (see Chart 5). Yet as both we and the BOJ note, the "virtuous circle" is an ongoing reflation process that will take time to manifest. Indeed, even despite the improvement in average TOPIX PBR's, we observe that there are plenty of firms with valuations still below 1, many of which have room to invest cash balances in productivity-enhancing technology going forward (see Chart 6).

Charts 5 and 6



Source: Bloomberg, Nikko AM Global Strategy. Data as at 24 February 2024.

Reflation eases the blow of attrition of firms

During Japan's "lost decades", the received wisdom had been that the deficit of demand ensuing from Japan's aging and eventually shrinking demography rationalised the expectation of ever-weaker growth and ever-lower prices. Although demographics are rarely linear, interpreting them as such when projecting future sales have sometimes set companies up for a shock once labour market slack has well and truly worked its way through the economy.

The results have not been uniformly positive for all Japanese firms. Indeed, it is evident that bankruptcies are markedly higher for labour-intensive services sector firms than for more easily automatable manufacturing sector firms. Chart 7 shows that the relative rate of services to manufacturing sector bankruptcies has hit a multi-year high, even in an environment of accommodative financial conditions. During the pandemic, reports of bankruptcy specifically stemming from <u>inability of firms to handle labour supply shortages</u> became prominent. Meanwhile, as pandemic conditions eased, the ensuing environment of recovering firm pricing power amid labour supply shortages created a more benign economic environment for unprofitable "zombie" firms to exit the market with limited knock-on effects on household income.

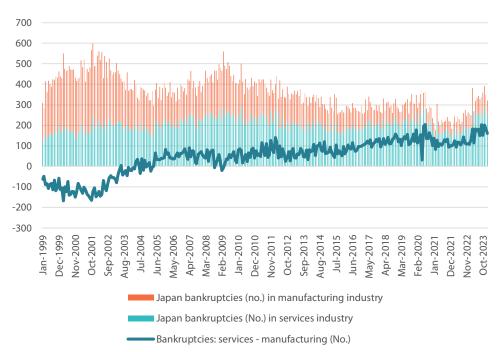


Chart 7: Number of manufacturing vs. services bankruptcies

Source: Bloomberg, Nikko AM Global Strategy. Data as at 24 February 2024.

Why sentiment remains highly important: deconstructing the "deflationary mindset"

Ultimately, learning from the successes of productivity-enhancing firms is only half the battle for corporate Japan. The other half is for firms to continue making productivity-enhancing investments even through business cycles and ensuring that the "deflationary mindset" remains well and truly a thing of the past. As such, corporate sentiment surveys such as the Tankan or expectations component of the Economy Watchers Survey are likely to be scrutinized by the BOJ and market participants alike for signals that firms continue to do their part to keep the "virtuous circle" of reflation alive.

Important information: This document is prepared by Nikko Asset Management Co., Ltd. and/or its affiliates (Nikko AM) and is for distribution only under such circumstances as may be permitted by applicable laws. This document does not constitute personal investment advice or a personal recommendation and it does not consider in any way the objectives, financial situation or needs of any recipients. All recipients are recommended to consult with their independent tax, financial and legal advisers prior to any investment.

This document is for information purposes only and is not intended to be an offer, or a solicitation of an offer, to buy or sell any investments or participate in any trading strategy. Moreover, the information in this document will not affect Nikko AM's investment strategy in any way. The information and opinions in this document have been derived from or reached from sources believed in good faith to be reliable but have not been independently verified. Nikko AM makes no guarantee, representation or warranty, express or implied, and accepts no responsibility or liability for the accuracy or completeness of this document. No reliance should be placed on any assumptions, forecasts, projections, estimates or prospects contained within this document. This document should not be regarded by recipients as a substitute for the exercise of their own judgment. Opinions stated in this document may change without notice.

In any investment, past performance is neither an indication nor guarantee of future performance and a loss of capital may occur. Estimates of future performance are based on assumptions that may not be realised. Investors should be able to withstand the loss of any principal investment. The mention of individual securities, sectors, regions or countries within this document does not imply a recommendation to buy or sell.

Nikko AM accepts no liability whatsoever for any loss or damage of any kind arising out of the use of all or any part of this document, provided that nothing herein excludes or restricts any liability of Nikko AM under applicable regulatory rules or requirements.

All information contained in this document is solely for the attention and use of the intended recipients. Any use beyond that intended by Nikko AM is strictly prohibited.

Japan: The information contained in this document pertaining specifically to the investment products is not directed at persons in Japan nor is it intended for distribution to persons in Japan. Registration Number: Director of the Kanto Local Finance Bureau (Financial Instruments firms) No. 368 Member Associations: The Investment Trusts Association, Japan/Japan Investment Advisers Association.

United Kingdom: This document is communicated by Nikko Asset Management Europe Ltd, which is authorised and regulated in the United Kingdom by the Financial Conduct Authority (the FCA) (FRN 122084). This document constitutes a financial promotion for the purposes of the Financial Services and Markets Act 2000 (as amended) (FSMA) and the rules of the FCA in the United Kingdom, and is directed at professional clients as defined in the FCA Handbook of Rules and Guidance.

Luxembourg and Germany: This document is communicated by Nikko Asset Management Luxembourg S.A., which is authorised and regulated in the Grand Duchy of Luxembourg by the Commission de Surveillance du Secteur Financier (the CSSF) as a management company authorised under Chapter 15 of the Law of 17 December 2010 (No S00000717) and as an alternative investment fund manager according to the Law of 12 July 2013 (No. A00002630).

United States: This document may not be duplicated, quoted, discussed or otherwise shared without prior consent. Any offering or distribution of a Fund in the United States may only be conducted via a licensed and registered broker-dealer or a duly qualified entity. Nikko Asset Management Americas, Inc. is a United States Registered Investment Adviser.

Singapore: This document is for information to institutional investors as defined in the Securities and Futures Act (Chapter 289), and intermediaries only. Nikko Asset Management Asia Limited (Co. Reg. No. 198202562H) is regulated by the Monetary Authority of Singapore.

Hong Kong: This document is for information to professional investors as defined in the Securities and Futures Ordinance, and intermediaries only. The contents of this document have not been reviewed by the Securities and Futures Commission or any regulatory authority in Hong Kong. Nikko Asset Management Hong Kong Limited is a licensed corporation in Hong Kong.

New Zealand: This document is issued in New Zealand by Nikko Asset Management New Zealand Limited (Company No. 606057, FSP22562). It is for the use of wholesale clients, researchers, licensed financial advisers and their authorised representatives only.

Kingdom of Bahrain: The document has not been approved by the Central Bank of Bahrain which takes no responsibility for its contents. No offer to the public to purchase the Strategy will be made in the Kingdom of Bahrain and this document is intended to be read by the addressee only and must not be passed to, issued to, or shown to the public generally.

Kuwait: This document is not for general circulation to the public in Kuwait. The Strategy has not been licensed for offering in Kuwait by the Kuwaiti Capital Markets Authority or any other relevant Kuwaiti government agency. The offering of the Strategy in Kuwait on the basis a private placement or public offering is, therefore, restricted in accordance with Decree Law No. 7 of 2010 and the bylaws thereto (as amended). No private or public offering of the Strategy is being made in Kuwait, and no agreement relating to the sale of the Strategy will be concluded in Kuwait. No marketing or solicitation or inducement activities are being used to offer or market the Strategy in Kuwait.

Kingdom of Saudi Arabia: This document is communicated by Nikko Asset Management Europe Ltd (Nikko AME), which is authorised and regulated by the Financial Services and Markets Act 2000 (as amended) (FSMA) and the rules of the Financial Conduct Authority (the FCA) in the United Kingdom (the FCA Rules). This document should not be reproduced, redistributed, or sent directly or indirectly to any other party or published in full or in part for any purpose whatsoever without a prior written permission from Nikko AME.

This document does not constitute investment advice or a personal recommendation and does not consider in any way the suitability or appropriateness of the subject matter for the individual circumstances of any recipient. In providing a person with this document, Nikko AME is not treating that person as a client for the purposes of the FCA Rules other than those relating to financial promotion and that person will not therefore benefit from any protections that would be available to such clients.

Nikko AME and its associates and/or its or their officers, directors or employees may have or have had positions or material interests, may at any time make purchases and/or sales as principal or agent, may provide or have provided corporate finance services to issuers or may provide or

YOUR GOALS, OUR COMMITMENT.

have provided significant advice or investment services in any investments referred to in this document or in related investments. Relevant confidential information, if any, known within any company in the Nikko AM group or Sumitomo Mitsui Trust Holdings group and not available to Nikko AME because of regulations or internal procedure is not reflected in this document. The investments mentioned in this document may not be eligible for sale in some states or countries, and they may not be suitable for all types of investors.

Oman: The information contained in this document nether constitutes a public offer of securities in the Sultanate of Oman as contemplated by the Commercial companies law of Oman (Royal decree 4/74) or the Capital Markets Law of Oman (Royal Decree80/98, nor does it constitute an offer to sell, or the solicitation of any offer to buy non-Omani securities in the Sultanate of Oman as contemplated by Article 139 of the Executive Regulations to the Capital Market law (issued by Decision No. 1/2009). This document is not intended to lead to the conclusion of any contract of whatsoever nature within the territory of the Sultanate of Oman.

Qatar (excluding QFC): The Strategies are only being offered to a limited number of investors who are willing and able to conduct an independent investigation of the risks involved in an investment in such Strategies. The document does not constitute an offer to the public and should not be reproduced, redistributed, or sent directly or indirectly to any other party or published in full or in part for any purpose whatsoever without a prior written permission from Nikko Asset Management Europe Ltd (Nikko AME). No transaction will be concluded in your jurisdiction and any inquiries regarding the Strategies should be made to Nikko AME.

United Arab Emirates (excluding DIFC): This document and the information contained herein, do not constitute, and is not intended to constitute, a public offer of securities in the United Arab Emirates and accordingly should not be construed as such. The Strategy is only being offered to a limited number of investors in the UAE who are (a) willing and able to conduct an independent investigation of the risks involved in an investment in such Strategy, and (b) upon their specific request.

The Strategy has not been approved by or licensed or registered with the UAE Central Bank, the Securities and Commodities Authority or any other relevant licensing authorities or governmental agencies in the UAE. This document is for the use of the named addressee only and should not be given or shown to any other person (other than employees, agents or consultants in connection with the addressee's consideration thereof).

No transaction will be concluded in the UAE and any inquiries regarding the Strategy should be made to Nikko Asset Management Europe Ltd.

Republic of Korea: This document is being provided for general information purposes only, and shall not, and under no circumstances is, to be construed as, an offering of financial investment products or services. Nikko AM is not making any representation with respect to the eligibility of any person to acquire any financial investment product or service. The offering and sale of any financial investment product is subject to the applicable regulations of the Republic of Korea. Any interests in a fund or collective investment scheme shall be sold after such fund is registered under the private placement registration regime in accordance with the applicable regulations of the Republic of Korea, and the offering of such registered fund shall be conducted only through a locally licensed distributor.