

# On the ground in Asia Monthly Insights: Asian Fixed Income (May 2023)

A more cautious view towards risk in the near-term

By the Asian Fixed Income Team 15 June 2023

# Summary

- The US Treasury (UST) yield curve shifted higher in May, with the benchmark
  2-year and 10-year yields ending the month at 4.41% and 3.65%,
  respectively, up 39.7 and 22.2 basis points (bps) compared to end-April.
- During the month, central banks in the region took divergent monetary paths, while key gauges of overall price pressures eased.
- We remain constructive on relatively higher-yielding Philippine, Indian and Indonesian government bonds, on the back of the relatively supportive macro backdrop for these countries. As for currencies, we expect the Thai baht and Indonesian rupiah to continue outperforming regional peers.
- Asian credits returned -0.82% in May; widening spreads in Chinese property credits along with higher UST yields accounted for the bulk of the losses.
  Asian high-grade (HG) credit fell 0.39%, while Asian high-yield (HY) credit retreated 3.18%.
- We expect macro and corporate credit fundamentals across Asia ex-China to stay robust, albeit slightly weaker than in 2022. Regional and global uncertainties, coupled with the resilience of Asia credit thus far, make valuation of Asia HG credit look slightly stretched compared to both historical levels and developed market spreads. At the same time, we believe that more meaningful property easing measures from Chinese authorities are needed to stabilise the China HY market.

# Asian rates and FX

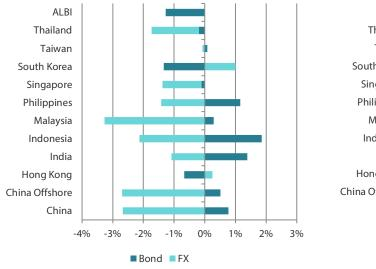
# **Market review**

## The UST yield curve shifts higher in May

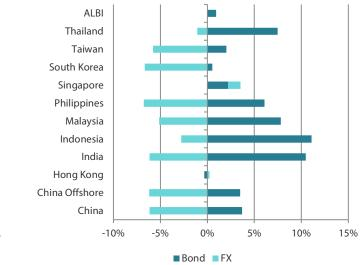
Risk assets started the month on a weak footing, weighed down by concerns around a possible US default and renewed stress in US regional banks. The US Federal Reserve (Fed) hiked rates by 25 bps, lifting the upper bound of the policy rate range to 5.25%. Treasury yields fell as the Fed's forward guidance hinted at a possible pause in the next meeting. Economic data released during the month sent mixed signals but largely tempered fears of a recession. Although US nonfarm payroll (NFP) numbers for April were strong—with NFP increasing by 253,000 against expectations of a 185,000 rise—combined numbers in the two prior months were revised lower by 149,000. Meanwhile, the University of Michigan's gauge of consumer sentiment for May fell to its lowest level since November 2022 and the US consumer price index (CPI) report revealed price pressures moderated in April. However, the pace of consumer spending quickened and the personal-consumption expenditures index—the Fed's preferred gauge of consumer inflation—rose and topped estimates in April, highlighting lingering inflation pressures. Developments on US debt ceiling negotiations were at the forefront of investor attention in the latter half of May, with Treasury yields climbing steadily on optimism towards an impending deal between Congress and the Biden administration. Overall, the UST yield curve shifted higher in May, with the benchmark 2-year and 10-year yields ending the month at 4.41% and 3.65%, respectively, up 39.7 and 22.2 bps compared to end-April.

## Chart 1: Markit iBoxx Asian Local Bond Index (ALBI)

For the month ending 31 May 2023



For the year ending 31 May 2023



Source: Markit iBoxx Asian Local Currency Bond Indices, Bloomberg, 31 May 2023.

## Central banks differ in their monetary policy actions

Malaysia's central bank raised its policy rate by 25 bps to 3.0%, surprising markets which were expecting a pause. According to Bank Negara Malaysia, resilient domestic demand and the need to pre-empt a build-up of financial imbalance risks warranted the move. Similarly, the Bank of Thailand (BOT) raised its benchmark interest rate by 25 bps to 2%, declaring that a gradual, measured policy normalisation "toward a level consistent with long-term sustainable growth" was still appropriate. In contrast, the Bangko Sentral ng Pilipinas (BSP) paused for the first time since the start of its hiking cycle in early 2022. In addition, BSP also revised its CPI inflation forecasts lower for 2023 and 2024, but cautioned that while the headline number is moderating, core inflation has "only eased marginally". Bank Indonesia (BI) also left its policy rate unchanged, emphasising that its focus now is on maintaining currency stability. BI also maintained its 2023 GDP growth forecast range of 4.5–5.3%, and it continues to expect headline inflation to return to its target range by the third quarter of the year.

### Inflationary pressures mostly ease in April

Key gauges of overall price pressures in the region mostly moderated in April, prompted in part by easing food inflation. Thailand's headline CPI eased to 2.67% (from 2.83%), printing within the BOT's inflation target range for the second consecutive month. In the Philippines, overall inflation dipped to 6.6% in April from 7.6% in March, remaining above the BSP's target range of 2–4%. Similarly, inflationary pressures in Malaysia decelerated, with the headline CPI moderating marginally on the back of slower food inflation. Elsewhere, headline inflation in Singapore accelerated while core inflation stayed firm, as lower increases in prices of food, electricity and gas, retail and other goods were more than offset by higher inflation for travel-related services.

#### 1Q23 GDP growth accelerates in India and Indonesia while easing in Malaysia, Singapore and the Philippines

Economic activity in Indonesia accelerated marginally over the period, registering 5.03% year-on-year (YoY) in the first quarter of 2023 (1Q23), up from 5.01% in the previous quarter. Similarly, India's economic growth accelerated in the January-March quarter, to 6.1% YoY (from an upwardly revised 4.5%), boosted by fixed investments and higher services exports. In contrast, economic growth in Malaysia slowed to 5.6% YoY over the period. Although this was a deceleration from growth in the previous quarter, which was revised up slightly to 7.1%, the 1Q23 print came in well above expectations of a 5.1% rise. Similarly, growth in the Philippines slowed in the first quarter, although it was still better than expected at 6.4%, from a downwardly revised 7.10% in the last three months of 2022. In Singapore, policymakers revised the final reading for Singapore's 1Q23 growth to 0.4% YoY from 0.1%, reflecting a sharp moderation from the 2.1% growth in the fourth quarter of 2022.

#### Chinese economic data disappoints; yuan weakens past the 7-per-dollar mark

China's economic activity and credit data for April were all below consensus forecasts, further supporting the view that the country's post-COVID recovery is rapidly losing steam. Despite the low base, industrial production growth rose by just 5.6% YoY (from 3.9%), well below expectations of a 10.9% increase. April retail sales surged 18.4% YoY (from 10.6%) but were still short of expectations. Fixed-asset investment increased 4.7% YoY in the January to April period, slowing from the 5.1% rise in 1Q23 and lower than the 5.7% anticipated by markets. Separately, aggregate financing moderated to Chinese yuan (CNY) 1.22 trillion in April from CNY 5.38 trillion in March, and new yuan loans issued by banks slumped to CNY 718.8 billion from CNY 3.89 trillion over the same period. However, due to the low base last year, YoY growth of outstanding aggregate financing and RMB loans held at 10.0% and 11.8%, respectively, unchanged from March levels. Consequently, the yuan weakened past the key threshold of 7 per dollar as optimism over China's economic rebound faded. Despite the significant weakening in the currency, the People's Bank of China has so far set the currency's daily fixing broadly in line with the market, refraining from curbing yuan weakness.

# **Market outlook**

## Prefer Philippine, India and Indonesia bonds

Headline inflation for most countries in the region have eased considerably, and market focus has shifted to growth. These factors are fuelling increasing expectations of central bank pivots within the latter half of the year. We remain constructive on relatively higher-yielding Philippine, Indian and Indonesian government bonds, on the back of the relatively supportive macro backdrop for these countries. In addition, we expect flows to be supportive as real rates turn positive.

#### Thai baht and Indonesian rupiah favoured

On currencies, we continue to expect the Thai baht and Indonesia rupiah to outperform regional peers. Optimism towards Thailand's current account surplus rebounding to a healthy surplus upon the return of Chinese tourists bodes well for the baht. Meanwhile, the positive outlook for Indonesia's foreign direct investment—backed by the government's long-term plan of becoming a manufacturing hub for electric vehicle batteries—should benefit demand for the rupiah, in our view.

# Asian credits

### **Market review**

## Asian credits retreat in May

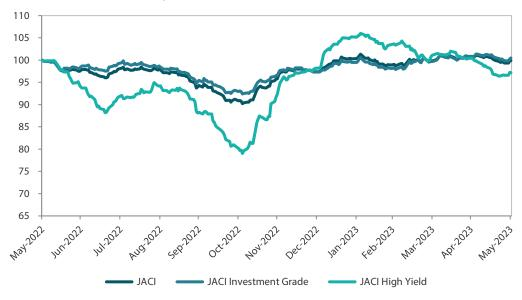
Asian credits returned -0.82% in May, with widening spreads in Chinese property credits coupled with higher UST yields accounting for the bulk of the losses. Asian HG credits outperformed Asian HY as the latter continued to be weighed down by extreme weakness in the Chinese property sector. Despite spreads narrowing about 2 bps, Asian HG credit returned -0.39% on the back of higher Treasury yields. Meanwhile, Asian HY credit retreated 3.18% as spreads widened 71 bps.

Risk assets started the month on a weak footing due to concerns around a possible US default and renewed stress in US regional banks. Spreads drifted wider after Chinese activity and credit data printed well below consensus expectations, suggesting the country's growth momentum is rapidly slowing. Growth concerns and uncertainties surrounding Chinese policy response prompted investors to stay cautious. Meanwhile, the sell-off in Chinese property credits intensified amid negative issuer-specific headlines and softening new housing sales momentum, portending lingering challenges facing the sector. The overall risk tone turned positive towards the middle of the month, prompting spreads to tighten, as US debt ceiling negotiations moved closer to an agreement. Encouraging idiosyncratic developments similarly helped to moderate the outflows from Asia HY. By country, spreads of China, Hong Kong, Macau, Philippines and Taiwan widened, while spreads of India, Indonesia, Malaysia, Singapore, South Korea and Thailand tightened in May.

#### Primary market picks up slightly in May

There was some pick-up in primary market activity in May, although issuances remained relatively subdued on the whole. The HG space saw 15 new issues amounting to about US dollar (USD) 9.55 billion, including the USD 2.25 billion three-tranche sovereign issue from Hong Kong, USD 1.5 billion two-tranche issue from Malaysia's Khazanah and USD 1.5 billion issue from Export-Import Bank China. Meanwhile, due to the significantly weak sentiment towards Asia HY, the space had just one new issue amounting to USD 50 million in the month.

## **Chart 2: JP Morgan Asia Credit Index (JACI)**



Index rebased to 100 at 31 May 2023

Note: Returns in USD. Past performance is not necessarily indicative of future performance. Source: Bloomberg, 31 May 2023.

# Market outlook

#### Asia macro and corporate credit fundamentals to stay robust, but valuation somewhat stretched

Macro and corporate credit fundamentals across Asia are expected to stay robust, albeit slightly weaker than in 2022. Resilient domestic demand and the recovery of tourism, particularly in India and ASEAN economies, are seen offsetting the weakness in goods exports. Asian banking systems remain strong; we expect stable deposit base, robust capitalisation, benign asset quality and improving profitability to help Asian banks withstand the banking turmoil in the US and Europe.

However, we are entering a more uncertain phase with multiple cross currents, both regional and global, at play. These include the Fed's next move, recession risk in the developed markets, softening of China's recovery momentum and ongoing geopolitical tensions. These uncertainties, coupled with the resilience of Asia credit thus far, make valuation of Asia HG credit looks slightly stretched compared to both historical levels and developed market spreads. At the same time, we think that more meaningful property easing measures from China authorities are needed to stabilise the China HY market—the delivery of which remains uncertain despite growing expectations. As such, we take a more cautious view towards risk in the near term.

**Important information:** This document is prepared by Nikko Asset Management Co., Ltd. and/or its affiliates (Nikko AM) and is for distribution only under such circumstances as may be permitted by applicable laws. This document does not constitute personal investment advice or a personal recommendation and it does not consider in any way the objectives, financial situation or needs of any recipients. All recipients are recommended to consult with their independent tax, financial and legal advisers prior to any investment.

This document is for information purposes only and is not intended to be an offer, or a solicitation of an offer, to buy or sell any investments or participate in any trading strategy. Moreover, the information in this document will not affect Nikko AM's investment strategy in any way. The information and opinions in this document have been derived from or reached from sources believed in good faith to be reliable but have not been independently verified. Nikko AM makes no guarantee, representation or warranty, express or implied, and accepts no responsibility or liability for the accuracy or completeness of this document. No reliance should be placed on any assumptions, forecasts, projections, estimates or prospects contained within this document. This document should not be regarded by recipients as a substitute for the exercise of their own judgment. Opinions stated in this document may change without notice.

In any investment, past performance is neither an indication nor guarantee of future performance and a loss of capital may occur. Estimates of future performance are based on assumptions that may not be realised. Investors should be able to withstand the loss of any principal investment. The mention of individual securities, sectors, regions or countries within this document does not imply a recommendation to buy or sell.

Nikko AM accepts no liability whatsoever for any loss or damage of any kind arising out of the use of all or any part of this document, provided that nothing herein excludes or restricts any liability of Nikko AM under applicable regulatory rules or requirements.

All information contained in this document is solely for the attention and use of the intended recipients. Any use beyond that intended by Nikko AM is strictly prohibited.

Japan: The information contained in this document pertaining specifically to the investment products is not directed at persons in Japan nor is it intended for distribution to persons in Japan. Registration Number: Director of the Kanto Local Finance Bureau (Financial Instruments firms) No. 368 Member Associations: The Investment Trusts Association, Japan/Japan Investment Advisers Association.

**United Kingdom**: This document is communicated by Nikko Asset Management Europe Ltd, which is authorised and regulated in the United Kingdom by the Financial Conduct Authority (the FCA) (FRN 122084). This document constitutes a financial promotion for the purposes of the Financial Services and Markets Act 2000 (as amended) (FSMA) and the rules of the FCA in the United Kingdom, and is directed at professional clients as defined in the FCA Handbook of Rules and Guidance.

Luxembourg and Germany: This document is communicated by Nikko Asset Management Luxembourg S.A., which is authorised and regulated in the Grand Duchy of Luxembourg by the Commission de Surveillance du Secateur Financier (the CSSF) as a management company authorised under Chapter 15 of the Law of 17 December 2010 (No S00000717) and as an alternative investment fund manager according to the Law of 12 July 2013 (No. A00002630).

**United States**: This document may not be duplicated, quoted, discussed or otherwise shared without prior consent. Any offering or distribution of a Fund in the United States may only be conducted via a licensed and registered broker-dealer or a duly qualified entity. Nikko Asset Management Americas, Inc. is a United States Registered Investment Adviser.

Singapore: This document is for information to institutional investors as defined in the Securities and Futures Act (Chapter 289), and intermediaries only. Nikko Asset Management Asia Limited (Co. Reg. No. 198202562H) is regulated by the Monetary Authority of Singapore.

Hong Kong: This document is for information to professional investors as defined in the Securities and Futures Ordinance, and intermediaries only. The contents of this document have not been reviewed by the Securities and Futures Commission or any regulatory authority in Hong Kong. Nikko Asset Management Hong Kong Limited is a licensed corporation in Hong Kong.

New Zealand: This document is issued in New Zealand by Nikko Asset Management New Zealand Limited (Company No. 606057, FSP22562). It is for the use of wholesale clients, researchers, licensed financial advisers and their authorised representatives only.

Kingdom of Bahrain: The document has not been approved by the Central Bank of Bahrain which takes no responsibility for its contents. No offer to the public to purchase the Strategy will be made in the Kingdom of Bahrain and this document is intended to be read by the addressee only and must not be passed to, issued to, or shown to the public generally.

Kuwait: This document is not for general circulation to the public in Kuwait. The Strategy has not been licensed for offering in Kuwait by the Kuwaiti Capital Markets Authority or any other relevant Kuwaiti government agency. The offering of the Strategy in Kuwait on the basis a private placement or public offering is, therefore, restricted in accordance with Decree Law No. 7 of 2010 and the bylaws thereto (as amended). No private or public offering of the Strategy is being made in Kuwait, and no agreement relating to the sale of the Strategy will be concluded in Kuwait. No marketing or solicitation or inducement activities are being used to offer or market the Strategy in Kuwait.

**Kingdom of Saudi Arabia**: This document is communicated by Nikko Asset Management Europe Ltd (Nikko AME), which is authorised and regulated by the Financial Services and Markets Act 2000 (as amended) (FSMA) and the rules of the Financial Conduct Authority (the FCA) in the United Kingdom (the FCA Rules). This document should not be reproduced, redistributed, or sent directly or indirectly to any other party or published in full or in part for any purpose whatsoever without a prior written permission from Nikko AME.

This document does not constitute investment advice or a personal recommendation and does not consider in any way the suitability or appropriateness of the subject matter for the individual circumstances of any recipient. In providing a person with this document, Nikko AME is not treating that person as a client for the purposes of the FCA Rules other than those relating to financial promotion and that person will not therefore benefit from any protections that would be available to such clients.

Nikko AME and its associates and/or its or their officers, directors or employees may have or have had positions or material interests, may at any time make purchases and/or sales as principal or agent, may provide or have provided corporate finance services to issuers or may provide or

have provided significant advice or investment services in any investments referred to in this document or in related investments. Relevant confidential information, if any, known within any company in the Nikko AM group or Sumitomo Mitsui Trust Holdings group and not available to Nikko AME because of regulations or internal procedure is not reflected in this document. The investments mentioned in this document may not be eligible for sale in some states or countries, and they may not be suitable for all types of investors.

**Oman**: The information contained in this document nether constitutes a public offer of securities in the Sultanate of Oman as contemplated by the Commercial companies law of Oman (Royal decree 4/74) or the Capital Markets Law of Oman (Royal Decree80/98, nor does it constitute an offer to sell, or the solicitation of any offer to buy non-Omani securities in the Sultanate of Oman as contemplated by Article 139 of the Executive Regulations to the Capital Market law (issued by Decision No. 1/2009). This document is not intended to lead to the conclusion of any contract of whatsoever nature within the territory of the Sultanate of Oman.

**Qatar** (excluding QFC): The Strategies are only being offered to a limited number of investors who are willing and able to conduct an independent investigation of the risks involved in an investment in such Strategies. The document does not constitute an offer to the public and should not be reproduced, redistributed, or sent directly or indirectly to any other party or published in full or in part for any purpose whatsoever without a prior written permission from Nikko Asset Management Europe Ltd (Nikko AME). No transaction will be concluded in your jurisdiction and any inquiries regarding the Strategies should be made to Nikko AME.

United Arab Emirates (excluding DIFC): This document and the information contained herein, do not constitute, and is not intended to constitute, a public offer of securities in the United Arab Emirates and accordingly should not be construed as such. The Strategy is only being offered to a limited number of investors in the UAE who are (a) willing and able to conduct an independent investigation of the risks involved in an investment in such Strategy, and (b) upon their specific request. The Strategy has not been approved by or licensed or registered with the UAE Central Bank, the Securities and Commodities Authority or any other relevant licensing authorities or governmental agencies in the UAE. This document is for the use of the named addressee only and should not be given or shown to any other person (other than employees, agents or consultants in connection with the addressee's consideration thereof). No transaction will be concluded in the UAE and any inquiries regarding the Strategy should be made to Nikko Asset Management Europe Ltd.

**Republic of Korea**: This document is being provided for general information purposes only, and shall not, and under no circumstances is, to be construed as, an offering of financial investment products or services. Nikko AM is not making any representation with respect to the eligibility of any person to acquire any financial investment product or service. The offering and sale of any financial investment product is subject to the applicable regulations of the Republic of Korea. Any interests in a fund or collective investment scheme shall be sold after such fund is registered under the private placement registration regime in accordance with the applicable regulations of the Republic of Korea, and the offering of such registered fund shall be conducted only through a locally licensed distributor.