Eng Teck Tan, Senior Portfolio Manager, Asian Equity Amanda Lai, Analyst - Asian Equity



MSCI INCLUSION OF DOMESTIC 'A' SHARES IS CHINA'S GRAND ENTRANCE ONTO WORLD STAGE

Summary

In June 2017, MSCI announced the inclusion of China 'A' shares into its key Emerging Markets and World indices. Come August 2018, the 'A' shares market will account for a symbolic 0.7 per cent and 0.1 per cent of both benchmarks respectively. We believe this representation is a drop in the ocean compared to the actual size of China's domestic stock market. We explain why we think China is currently under-represented and the country's potential if it were to be fairly accounted for.

- 1. MSCI is slated to initially include 222 stocks worth a market capitalisation (market cap) of USD 34.85bn, after adjusting for a foreign inclusion factor (FIF) and index inclusion factor (IIF). Before adjustments, total full market cap would have been worth USD 3.8trn.
- 2. Four key factors that could lead to a greater representation of China in the indices include: raising the IIF by the MSCI, including China mid-caps into its index, successful implementation of financial reforms which could boost the FIF and adding other stocks within the broader Shanghai and Shenzhen exchanges into the MSCI indices.
- 3. Given the above factors, China has the potential to grow its included market cap in the MSCI from USD 697bn to USD 6.4trn. The country could potentially in time become the 2nd largest weighting in the Index.

Overview

Investors today are used to designing and managing portfolios of Asia ex-Japan or even Asia-Pacific ex-Japan stocks. But imagine a day when Asia ex-China portfolios are the norm. We think this is not too far-fetched an idea.

The inclusion of China 'A' shares in the MSCI EM Index and broader MSCI AC World Index was met with a lukewarm response by investors, who pointed to the country's small representation in the benchmarks. But we think this misses the point and argue that China's MSCI inclusion helps to not only boost China's creditability as a global economic power, but also helps to increase global fund inflows into the domestic market.

It is also a wake-up call for investors to re-think their strategy towards an economy that is now the world's second largest. China's growth has been significant over the past decade, but historically China's small weighting means that global investors had dismissed its value add. However, we believe that China will one day – and very quickly – represent a large proportion of investment benchmarks in a way that investors will no longer be able to ignore.

How MSCI includes China 'A' shares in its index calculations

The MSCI inclusion of China 'A' shares into its emerging market (EM) and World indices entails adding 222 large cap stocks, which have a total full market cap of USD 3.8trn¹. However, it only takes into account USD 697bn in what they call 'foreign inclusion factor-adjusted' (FIF) market cap. In some ways, this is like a discount for issues, such as foreign ownership limits that China imposes on some sectors of its economy and stocks. On top of that, it applies another discount – including only 5 per cent in what it calls partial 'index inclusion factor' (IIF) on the USD 697bn market cap. This is ostensibly due to the fact that China still has some way to go in its financial reform, its strict capital controls, and the barriers that foreign investors still face in accessing the market.

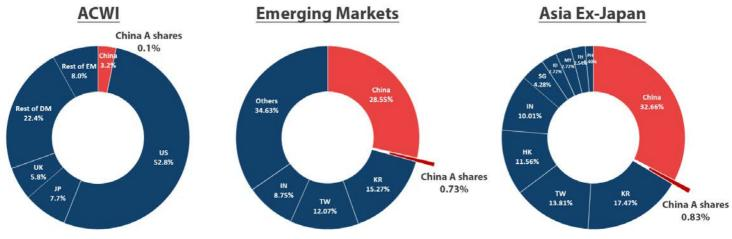
By the time the inclusion is fully implemented in August 2018, China 'A' shares will account for just 0.7 per cent of the MSCI EM Index and 0.1 per cent in the wider MSCI AC World Index².

^{1.} MSCI, as at June 2017

^{2.} To be clear, China 'A' shares should not be confused with China 'H' shares, which are China companies listed in Hong Kong, freely accessible to international investors and already well represented in the EM index.



Chart 1: China's representation in MSCI indices



Source: MSCI, data as of 19 June 2017

China's roadmap to greater inclusion

We think the double discount imposed on China unfairly penalises it and results in an under-representation of the domestic market. We strongly believe that the 5 per cent inclusion factor for China 'A' shares can and will be raised speedily to 100 per cent by MSCI, just as it is currently for Taiwan, Korea, Japan, Singapore and even for most Chinese companies listed in Hong Kong and USA. Both Korea and Taiwan have significant weights in the MSCI EM index, at 15 per cent and 12 per cent respectively, despite their smaller economies and stocks, and charted their paths to full index inclusion in less than seven years. Simply raising China's index inclusion factor from 5 per cent to 100 per cent has the potential to increase the 'A' shares' weight by 20 times – from 0.7 per cent in MSCI EM index to 14 per cent.

In the meantime, MSCI has highlighted several factors which, if improved, could lead MSCI to rethink the discounts it ascribes to China in due time:

- a greater alignment of the China 'A' share market with international market accessibility standards
- the resilience of its Stock Connect programme
- the relaxation of daily trading limits
- continued progress on trading suspensions
- further loosening of restrictions on the creation of indexlinked investment vehicles.

Going forward, the discussions on the future inclusion roadmap for China 'A' shares will centre on: 1) raising the index inclusion factor that has been set at an ultra-low 5 per cent – the lowest it has given to any country being introduced into its indices for the first time; 2) including China mid-caps into its index. We estimate that adding mid-cap stocks alone, using MSCI's stringent screening criteria, will almost double the number of stocks being included from the current 222; 3) should the positive momentum of financial reforms continue, we could see a boost to FIF; and 4) we think the vast potential of the market extends beyond the current MSCI universe

where the market cap it applies is a fraction of the universe of stocks listed on the domestic Shanghai and Shenzhen exchanges—where 3,500 stocks are listed with a total market cap of USD 8.6trn.

Case studies of Korea and Taiwan – how Korea took almost six years and Taiwan eight years

In the case of Korea, its path to a 100 per cent inclusion factor in the MSCI EM Index took seven years (1991–1998). From 20 per cent IIF in 1992 when the Korea Stock Exchange (KSE) opened all certified securities houses to foreigners, to 50 per cent IIF in 1996, when the market showed continued progress towards financial liberalisation and market opening, Korea finally got a 100 per cent IIF in 1998 even though it only abolished foreign investment ceilings in 1998. Korea's market liberalisation was spurred by the Asian Financial Crisis when it was required to open up its financial sector in exchange for funds from the International Monetary Fund (IMF).

For Taiwan, the path to full inclusion in the MSCI EM Index took almost eight years (1996-2004). Its inclusion factor at 50 per cent started in mid-1996 when the market allowed investment by all foreign investors with an aggregate foreign limit of 10 per cent, to 80 per cent IIF in 2000 when foreign limits were fully abolished and finally to 100 per cent IIF in 2004 when QFII (Qualified Foreign Institutional Investor) regulations were eased. The Asian Financial Crisis took its toll on Taiwan's stock market, but its export-driven economy flourished with the help of huge US dollar inflows. Its push for market liberalisation came from a progressive and proactive Taiwanese government that was keen to thrust the territory onto the world's financial stage.

We believe this could be a similar playbook for China given its progress in opening up its financial markets, which have accelerated in the last three years.



The China playbook for full index inclusion

We believe that the China playbook for full index inclusion has all the parts of Korea and Taiwan and will conclude at a faster pace. The stage has already been set with market liberalisation gathering pace.

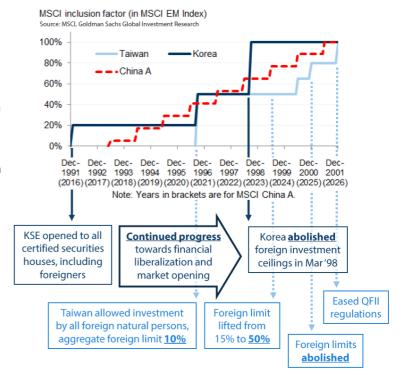
China's first act towards market liberalisation in recent years started in 2014 when it raised the foreign ownership limit from 20 per cent to 30 per cent and launched the Shanghai Stock Connect programme. China has already started implementing some liberalisation of its currency through the renminbi (RMB) offshore trading programs in various countries most notably in Hong Kong since 2004 but accelerating in recent years.

The International Monetary Fund (IMF) added the RMB to its special drawing rights (SDR) basket of currencies in 2016, which is testament to the integration of China's financial market into international finance. China's commitment to liberalisation resulted in the Shenzhen Stock Connect in December 2016 and Northbound Bond Connect in July 2017. The recent expansion of the Stock Connect programme, which allows international institutional investors more flexible access than the restrictive QFII³ and RQFII regimes, was billed as a game changer for market opening of China 'A' shares. Further steps to open its financial sector were announced in November last year (2016) with foreign ownership limits in financial institutions being raised significantly and in some subsectors, i.e. asset management, removed completely.

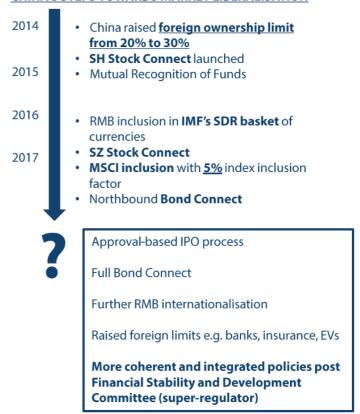
We believe the next steps in its liberalisation will include an approval-based IPO process, a full 2-way Bond Connect programme, further RMB internationalisation and full removal of foreign ownership limits. More coherent and integrated policies will also be enacted with the formation of a Financial Stability and Development Committee acting as a 'superregulator'.

We think the speed of reform will drive China's move towards 100 per cent MSCI index inclusion at a pace quicker than that for Taiwan and Korea. This is aided by China's two unique factors: its sheer size and its command economy that can see things decided and implemented quickly. Although its size is massive and has been a hindrance in heavier weighting inclusion for global investors worried about its disruptive impact, we believe that the eventual smooth implementation in 2018 will accelerate its full inclusion. It is likely to start slow but speed up due to its importance.

Chart 2: China's roadmap for full index inclusion



CHINA'S STEPS TOWARDS MARKET LIBERALISATION



Source: MSCI, Goldman Sachs Global Investment Research, 2017

3. QFII refers to Qualified Foreign Institutional Investors and RQFII refers to RMB Qualified Foreign Institutional Investors



Inclusion of mid-caps to further boost universe

Beyond raising the index inclusion factor that can easily increase China 'A' shares' weight in the MSCI EM index by 20 times, we believe the addition of mid-cap stocks will be an imminent next step on the index provider's future inclusion roadmap. This will quickly double the number of stocks being included in the EM index.

MSCI currently has a China 'A' International Index consisting of 459 stocks, 195 of which are mid-cap stocks. Using the index provider's stringent criteria, these mid-cap stocks which, have a full company market cap of USD 1.0trn, can be whittled down to USD 280bn in 'foreign inclusion factor-adjusted' market cap. Assuming that these 195 mid-cap 'A' shares are added to the EM index, this will enlarge the universe from 222 large-cap stocks to 417 stocks. Correspondingly, with 100 per cent index inclusion (instead of MSCI's current 5 per cent IIF), the adjusted market cap will rise from USD 697bn for the large-caps only to a total of USD 977bn (including mid-caps).

Closing the gap between China's actual and applied market cap

If the potential for close to USD 1trn market cap of stocks does not make investors sit up and take notice, we wish to point out that this number is only a fraction of the actual full market cap of the named stocks. The MSCI EM is a free float adjusted market cap weighted index. A FIF is applied based on the foreign ownership limits that a country or equity market imposes on stocks in certain sectors. For example, the USD 697bn applied to the 222 stocks being included in the EM index only account for less than 20% of their full market cap of USD 3.8trn based on their free float.

In November 2017 China announced plans to open up its financial sector by raising foreign ownership of securities, funds management and futures trading joint ventures to 51 per cent and removing all limits after three years. The 20 per cent ceiling on foreign ownership of Chinese banks and financial asset management companies, and 25 per cent limit on total holdings in the same, would also be ended. Foreign ownership of insurance joint ventures would be lifted to 51 per cent in three years and removed entirely after five years.

Given that China has already made clear its intention to remove the ceiling on foreign ownership of its domestic companies, we think MSCI's FIF adjustments, which assume a 30 per cent foreign ownership limit, will also be removed in due time to reflect the full market value of the stocks. We recognise the heavy weighting of state-owned enterprise in China and the low free float but believe that over time, its development will be similar to Singapore where free float will increase. As such, we estimate that the impact of this will be to raise the market cap of eligible China 'A' shares – both large-cap and mid-cap – from almost USD 1trn to USD 4.8trn.

Chart 3: Huge gap between China's actual and applied market cap



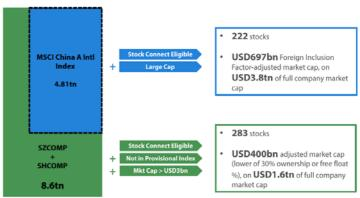
Source: MSCI, 2017

Looking beyond the 'A' share universe

Beyond the MSCI universe of large and mid-cap stocks in its current China 'A' International Index, we think there is even further potential for investing in the domestic market. There are more than 3,500 stocks listed on the two domestic exchanges of Shenzhen and Shanghai with a combined market cap of USD 8.6trn. To be fair, some of these stocks are not investible by institutional investors due to their small size, illiquidity, trading suspensions or other undesirable factors.

From our screening of domestic listed companies eligible for Stock Connect, with a market cap of more than USD 3bn and not already in the provisional MSCI index, we short-listed another 283 stocks that could be potential inclusion candidates. The full market cap of these companies totals USD 1.6trn and after taking into account the lower of 30 per cent ownership or free float percentage, the adjusted market cap is at least another USD 400bn that could be added.

Chart 4: Potential outside of MSCI China 'A' International Index



Source: MSCI, 2017



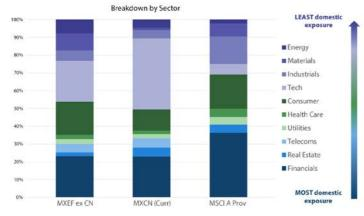
China 'A' shares offer greater direct exposure to domestic trends

While international investors are familiar with and have direct access to the offshore China equities or China 'H' shares, most have limited understanding of the domestic 'A' share market, which has its own internal dynamics. China 'H' shares, which are Chinese companies listed in Hong Kong and freely accessible, currently make up about 28 per cent of the MSCI Emerging Market Index.

The composition of sectors in the EM index will change with the inclusion of China 'A' shares as the domestic stock market is more representative with China's transitioning economy. For instance, consumer and other domestic-led companies, such as financials, industrials and healthcare, form a bigger part of the China 'A' share index while energy and technology hardware sectors have a smaller representation.

This will address a long-standing frustration of investors who bemoan the disconnect between economic data and market representation. A burgeoning middle-income population, increasingly flexing its consumer power, has been propelling the economy. But this is rarely reflected in the performance of the offshore market. Hence the inclusion of China 'A' shares will offer greater direct exposure to domestic structural trends in China.

Chart 5: Sector breakdown within China 'A' shares



Source: MSCI, 2017

China's index weight could surpass Japan

Given the sheer size of the China domestic market, which by our estimate totals USD 6.4trn (including only Shenzhen and Shanghai Stock Exchange but not China companies in the Hong Kong Stock Exchange) we think that in time, China's total weight in the global MSCI World index (at 2.9 per cent) could top that of Japan. Japan's weight in the index is 7.8 per cent and its total market cap is lower at less than USD 5trn.

It is thus not an unthinkable proposition that in time, an Asia ex-Japan ex-China index could be a norm with the depth and importance of the China market warranting its own dedicated investment strategy and investment team. China's market liberalisation is a structural force that will gather speed and its inclusion in MSCI's EM and World indices is a harbinger of the vast investment opportunities available. Given that China has been ignored and likely underweight in most global investors' portfolios, investors need to recalibrate their China exposures and strategy to take advantage of these trends or risk being left behind.

Important Information

This document is prepared by Nikko Asset Management Co., Ltd. and/or its affiliates (**Nikko AM**) and is for distribution only under such circumstances as may be permitted by applicable laws. This document does not constitute investment advice or a personal recommendation and it does not consider in any way the suitability or appropriateness of the subject matter for the individual circumstances of any recipient.

This document is for information purposes only and is not intended to be an offer, or a solicitation of an offer, to buy or sell any investments or participate in any trading strategy. Moreover, the information in this material will not affect Nikko AM's investment strategy in any way. The information and opinions in this document have been derived from or reached from sources believed in good faith to be reliable but have not been independently verified. Nikko AM makes no guarantee, representation or warranty, express or implied, and accepts no responsibility or liability for the accuracy or completeness of this document. No reliance should be placed on any assumptions, forecasts, projections, estimates or prospects contained within this document. This document should not be regarded by recipients as a substitute for the exercise of their own judgment. Opinions stated in this document may change without notice.

In any investment, past performance is neither an indication nor guarantee of future performance and a loss of capital may occur. Estimates of future performance are based on assumptions that may not be realised. Investors should be able to withstand the loss of any principal investment. The mention of individual stocks, sectors, regions or countries within this document does not imply a recommendation to buy or sell.

Nikko AM accepts no liability whatsoever for any loss or damage of any kind arising out of the use of all or any part of this document, provided that nothing herein excludes or restricts any liability of Nikko AM under applicable regulatory rules or requirements.

All information contained in this document is solely for the attention and use of the intended recipients. Any use beyond that intended by Nikko AM is strictly prohibited.

Japan: The information contained in this document pertaining specifically to the investment products is not directed at persons in



Japan nor is it intended for distribution to persons in Japan. Registration Number: Director of the Kanto Local Finance Bureau (Financial Instruments firms) No. 368 Member Associations: The Investment Trusts Association, Japan/Japan Investment Advisers Association/Japan Securities Dealers Association.

United Kingdom and rest of Europe: This document constitutes a financial promotion for the purposes of the Financial Services and Markets Act 2000 (as amended) (FSMA) and the rules of the Financial Conduct Authority (the FCA) in the United Kingdom (the FCA Rules).

This document is communicated by Nikko Asset Management Europe Ltd, which is authorised and regulated in the United Kingdom by the FCA (122084). It is directed only at (a) investment professionals falling within article 19 of the Financial Services and Markets Act 2000 (Financial Promotions) Order 2005, (as amended) (the Order) (b) certain high net worth entities within the meaning of article 49 of the Order and (c) persons to whom this document may otherwise lawfully be communicated (all such persons being referred to as relevant persons) and is only available to such persons and any investment activity to which it relates will only be engaged in with such persons.

United States: This document is for information purposes only and is not intended to be an offer, or a solicitation of an offer, to buy or sell any investments. This document should not be regarded as investment advice. This document may not be duplicated, quoted, discussed or otherwise shared without prior consent. Any offering or distribution of a Fund in the United States may only be conducted via a licensed and registered broker-dealer or a duly qualified entity. Nikko Asset Management Americas, Inc. is a United States Registered Investment Adviser.

Singapore: This document is for information only with no consideration given to the specific investment objective, financial situation and particular needs of any specific person. You should seek advice from a financial adviser before making any investment. In the event that you choose not to do so, you should consider whether the investment selected is suitable for you. Nikko Asset Management Asia Limited is a regulated entity in Singapore.

Hong Kong: This document is for information only with no consideration given to the specific investment objective, financial situation and particular needs of any specific person. You should seek advice from a financial adviser before making any investment. In the event that you choose not to do so, you should consider whether the investment selected is suitable for you. The contents of this document have not been reviewed by the Securities and Futures Commission or any regulatory authority in Hong Kong. Nikko Asset Management Hong Kong Limited is a licensed corporation in Hong Kong.

Australia: Nikko AM Limited ABN 99 003 376 252 (**Nikko AM Australia**) is responsible for the distribution of this information in Australia. **Nikko AM Australia** holds Australian Financial Services Licence No. 237563 and is part of the Nikko AM Group. This material and any offer to provide financial services are for information purposes only. This material does not take into account the objectives, financial situation or needs of any individual and is not intended to constitute personal advice, nor can it be relied upon as such. This material is intended for, and can only be provided and made available to, persons who are regarded as Wholesale Clients for the purposes of section 761G of the Corporations Act 2001 (Cth) and must not be made available or passed on to persons who are regarded as Retail Clients for the purposes of this Act. If you are in any doubt about any of the contents, you should obtain independent professional advice.

New Zealand: Nikko Asset Management New Zealand Limited (Company No. 606057, FSP22562) is the licensed Investment Manager of Nikko AM NZ Investment Scheme and the Nikko AM NZ Wholesale Investment Scheme.

This material is for the use of researchers, financial advisers and wholesale investors (in accordance with Schedule 1, Clause 3 of the Financial Markets Conduct Act 2013 in New Zealand). This material has been prepared without taking into account a potential investor's objectives, financial situation or needs and is not intended to constitute personal financial advice, and must not be relied on as such. Recipients of this material, who are not wholesale investors, or the named client, or their duly appointed agent, should consult an Authorised Financial Adviser and the relevant Product Disclosure Statement or Fund Fact Sheet (available on our websitewww.nikkoam.co.nz).

Kingdom of Bahrain: The document has not been approved by the Central Bank of Bahrain which takes no responsibility for its contents. No offer to the public to purchase the Strategy will be made in the Kingdom of Bahrain and this document is intended to be read by the addressee only and must not be passed to, issued to, or shown to the public generally.

Kuwait: This document is not for general circulation to the public in Kuwait. The Strategy has not been licensed for offering in Kuwait by the Kuwaiti Capital Markets Authority or any other relevant Kuwaiti government agency. The offering of the Strategy in Kuwait on the basis a private placement or public offering is, therefore, restricted in accordance with Decree Law No. 7 of 2010 and the bylaws thereto (as amended). No private or public offering of the Strategy is being made in Kuwait, and no agreement relating to the sale of the Strategy will be concluded in Kuwait. No marketing or solicitation or inducement activities are being used to offer or market the Strategy in Kuwait.

Kingdom of Saudi Arabia: This document is communicated by Nikko Asset Management Europe Ltd (Nikko AME), which is authorised and regulated by the Financial Services and Markets Act 2000 (as amended) (FSMA) and the rules of the Financial Conduct Authority (the FCA) in the United Kingdom (the FCA Rules). This document should not be reproduced, redistributed, or sent directly or indirectly to any other party or published in full or in part for any purpose whatsoever without a prior written permission from Nikko AME.

This document does not constitute investment advice or a personal recommendation and does not consider in any way the suitability or appropriateness of the subject matter for the individual circumstances of any recipient. In providing a person with this document, Nikko AME is not treating that person as a client for the purposes of the FCA Rules other than those relating to financial promotion and that person will not therefore benefit from any protections that would be available to such clients.

Nikko AME and its associates and/or its or their officers, directors or employees may have or have had positions or material interests, may at any time make purchases and/or sales as principal or agent, may provide or have provided corporate finance services to issuers or may provide or have provided significant advice or investment services in any investments referred to in this document or in related investments. Relevant confidential information, if any, known within any company in the Nikko AM group or Sumitomo Mitsui Trust Bank group and not available to Nikko AME because of regulations or internal procedure is not reflected in this document. The investments mentioned in this document may not be eligible for sale in some states or countries, and they may not be suitable for all types of investors.

Oman: The information contained in this document nether constitutes a public offer of securities in the Sultanate of Oman as contemplated by the Commercial companies law of Oman (Royal decree 4/74) or the Capital Markets Law of Oman (Royal Decree80/98, nor does it constitute an offer to sell, or the solicitation of any offer to buy non-Omani securities in the Sultanate of Oman as contemplated by Article 139 of the Executive Regulations to the Capital Market law (issued by Decision No. 1/2009). This document is not intended to



lead to the conclusion of any contract of whatsoever nature within the territory of the Sultanate of Oman.

Qatar (excluding QFC): The Strategies are only being offered to a limited number of investors who are willing and able to conduct an independent investigation of the risks involved in an investment in such Strategies. The document does not constitute an offer to the public and should not be reproduced, redistributed, or sent directly or indirectly to any other party or published in full or in part for any purpose whatsoever without a prior written permission from Nikko Asset Management Europe Ltd (Nikko AME). No transaction will be concluded in your jurisdiction and any inquiries regarding the Strategies should be made to Nikko AME.

United Arab Emirates (excluding DIFC): This document and the information contained herein, do not constitute, and is not intended to constitute, a public offer of securities in the United Arab Emirates and accordingly should not be construed as such. The Strategy is only being offered to a limited number of investors in the UAE who are (a) willing and able to conduct an independent investigation of the risks involved in an investment in such Strategy, and (b) upon their specific request.

The Strategy has not been approved by or licensed or registered with the UAE Central Bank, the Securities and Commodities Authority or any other relevant licensing authorities or governmental agencies in the UAE. This document is for the use of the named addressee only and should not be given or shown to any other person (other than employees, agents or consultants in connection with the addressee's consideration thereof).

No transaction will be concluded in the UAE and any inquiries regarding the Strategy should be made to Nikko Asset Management Europe Ltd.